Implementing TLS with Verified Cryptographic Security

Karthikeyan Bhargavan * 1, Cédric Fournet † 2, Markulf Kohlweiss ‡ 2, Alfredo Pironti § 1, and Pierre-Yves Strub ¶ 3

¹INRIA ²Microsoft Research ³IMDEA Software

Draft, March 2013

Abstract

TLS is possibly the most used protocol for secure communications, with a 18-year history of flaws and fixes, ranging from its protocol logic to its cryptographic design, and from the Internet standard to its diverse implementations.

We develop a verified reference implementation of TLS 1.2. Our code fully supports its wire formats, ciphersuites, sessions and connections, re-handshakes and resumptions, alerts and errors, and data fragmentation, as prescribed in the RFCs; it interoperates with mainstream web browsers and servers. At the same time, our code is carefully structured to enable its modular, automated verification, from its main API down to computational assumptions on its cryptographic algorithms.

Our implementation is written in F# and specified in F7. We present security specifications for its main components, such as authenticated stream encryption for the record layer and key establishment for the handshake. We describe their verification using the F7 type-checker. To this end, we equip each cryptographic primitive and construction of TLS with a new typed interface that captures its security properties, and we gradually replace concrete implementations with ideal functionalities. We finally typecheck the protocol state machine, and obtain precise security theorems for TLS, as it is implemented and deployed. We also revisit classic attacks and report a few new ones.

^{*}karthikeyan.bhargavan@inria.fr

[†]fournet@microsoft.com

 $^{^{\}ddagger} \texttt{markulf@microsoft.com}$

[§]alfredo.pironti@inria.fr

[¶]pierre-yves@strub.nu

Contents

1	Intr	oduction	3
	1.1	Transport Layer Security	4
	1.2	Compositional, Automated Verification	5
2	A M	Iodular Implementation of TLS	6
	2.1	API Overview	6
	2.2	Modules and Interfaces	7
	2.3	Modular Architecture for TLS	7
	2.4	Experimental Evaluation	9
3	Cry	ptographic Security by Typing	11
	3.1	Games, Ideal Functionalities, and Typed Interfaces	12
	3.2	Indexes for Multi-instance, Agility, and Corruption	15
4	Autl	henticated Encryption for TLS Streams	17
	4.1	Traffic Analysis and Length Hiding	18
	4.2	Authenticated Encryption Schemes	19
	4.3	Related Work on Authenticated Encryption	23
5	The	Handshake Protocol	23
	5.1	The Handshake Interface	24
	5.2	Handshake Security and Modular Verification	27
	5.3	Key distribution for TLS master secrets	28
	5.4	Related Work on Key Exchange	36
6	Mai	n API & Theorems for TLS	36
	6.1	TLS API	36
	6.2	TLS Security	38
	6.3	Security for 'untyped' adversaries	39
	6.4	Verified TLS Applications	40
7	Lim	itations and Future Work	41

1 Introduction

Transport layer security (TLS) is possibly the most used security protocol; it is widely deployed for securing web traffic (HTTPS) and also mails, VPNs, and wireless communications. Reflecting its popularity, the security of TLS has been thoroughly studied, with a well-documented, 18year history of attacks, fixes, upgrades, and proposed extensions [e.g. Freier et al., 2011, Dierks and Allen, 1999, Dierks and Rescorla, 2006, 2008, Rescorla et al., 2010, Langley and Moeller, 2010]. Some attacks target the protocol logic, for instance causing the client and server to negotiate the use of weak algorithms even though they both support strong cryptography [Langley, 2011]. Some exploit cryptographic design flaws, for instance using knowledge of the next IV to set up adaptive plaintext attacks [Moeller, 2004]. Some, such as padding-oracle attacks, use a combination of protocol logic and cryptography, taking advantage of error messages to gain information on encrypted data [Vaudenay, 2002, Canvel et al., 2003, Yau et al., 2005]. Others rely on various implementation errors [Bleichenbacher, 1998, Lawall et al., 2010, Klima et al., 2003] or side channels [Brumley and Boneh, 2003]. Further attacks arise from the usage or configuration of TLS, rather than the protocol itself, for instance exploiting poor certificate management or gaps between TLS and the application logic [Ray, 2009, Georgiev et al., 2012]. Overall, the mainstream implementations of TLS still require several security patches every year.

Meanwhile, TLS security has been formally verified in many models, under various simplifying assumptions [Paulson, 1999, Díaz et al., 2004, He et al., 2005, Ogata and Futatsugi, 2005, Morrissey et al., 2008, Gajek et al., 2008, Kamil and Lowe, 2008, Jager et al., 2012]. While all these works give us better confidence in the abstract design of TLS, and sometimes reveal significant flaws, they still ignore most of the details of RFCs and implementations.

To achieve provable security for TLS as it is used, we develop a *verified reference implementation* of the Internet standard. Our results precisely relate application security at the TLS interface down to cryptographic assumptions on the algorithms selected by its ciphersuites. Thus, we address software security, protocol security, and cryptographic security in a common implementation framework. In the process, we revisit known attacks and discover new ones: an alert fragmentation attack ($\S 2$), and a fingerprinting attack based on compression ($\S 4$). Our two main goals are as follows:

(1) **Standard Compliance** Following the details of the RFCs, we implement and verify the concrete message parsing and processing of TLS. We also support multiple versions (from SSL 3.0 to TLS 1.2) and ciphersuites, protocol extensions, sessions and connections (with re-handshakes and resumptions), alerts and errors, and data fragmentation.

The TLS standard specifies the messages exchanged over the network, but not its application programming interface (API). Since this is critical for using TLS securely, we design our own API, with an emphasis on precision—our API is similar to those provided by popular implementations, but gives more control to the application, so that we can express stronger security properties: §4 explains how we reflect fragmentation and length-hiding, to offer some protection against traffic analysis; §6 explain how we report warnings, changes of ciphersuites, and certificate requests.

We illustrate our new API by programming and verifying sample applications. We also implement .NET streams on top of it, and program minimal web clients and servers, to confirm that our implementation interoperates with mainstream implementations, and that it offers reasonable usability and performance. (In contrast, most verified models are not executable, which precludes even basic functionality testing.) Experimentally, our implementation also provides a convenient platform for testing corner cases, trying out potential attacks, and analyzing proposed extensions and security patches. In the course of this work, we submitted errata to the IETF¹.

http://www.rfc-editor.org/errata_search.php?rfc=5246&eid=2864 and http://www. rfc-editor.org/errata_search.php?rfc=5246&eid=2865

(2) **Verified Security** Following the provable security approach of computational cryptography, we show the privacy and integrity of bytestreams sent over TLS, provided their connection keys were established using a strong ciphersuite between principals using secure long-term keys. Unavoidably, an active adversary may observe and disrupt encrypted network traffic below TLS. In brief, our main results show that a probabilistic, polynomial adversary cannot achieve more, except with a negligible probability: even with chosen adaptive plaintext and ciphertext bytestreams, it learns nothing about the content of their communication, and cannot cause them to accept any other content. These results are expressed using indistinguishability games, whereby the communication content is replaced with zeros before sending, and restored by table lookups after receiving.

Thus, we achieve the kind of cryptographic results traditionally obtained for secure channels, but on an unprecedented scale, for an executable, standard-compliant, 5,000-line functionality, rather than an abstract model of TLS—dozens of lines in pseudocode in Jager et al. [2012, fig. 3] and Gajek et al. [2008, p. 4]. In the process of verifying our implementation, we also establish functional properties, logical authentication goals, and state machine invariants.

In the rest of this section, we summarize the challenges involved in achieving our goals, namely accounting for the complexity of TLS, and automatically verifying a large implementation with precise cryptographic guarantees.

1.1 Transport Layer Security

TLS is an assembly of dynamically-configured protocols, controlled by an internal state machine that calls into a large collection of cryptographic algorithms. (§2 reviews the TLS architecture.) This yields great flexibility for connecting clients and servers, potentially at the cost of security, so TLS applications should carefully configure and review their negotiated connections before proceeding. Accordingly, we prove security relative to the choice of protocol version, ciphersuite, and certificates of the two parties.

Versions, Ciphersuites, and Algorithms Pragmatically, TLS must maintain backward compatibility while providing some security. Indeed, 5 years after the release of TLS 1.2, which fixes several security weaknesses, RC4 remains the most popular cipher, most browsers still negotiate TLS 1.0, and many still accept SSL2 connections! It is thus crucial to assess the security of TLS as a whole, even if its usage of cryptography is outdated. As most implementations do, our codebase supports all protocol versions from SSL 3.0 till TLS 1.2 [Freier et al., 2011, Dierks and Allen, 1999, Dierks and Rescorla, 2006, 2008]. We decided not to support SSL2 at all, since its usage is unsafe and now prohibited [Turner and Polk, 2011].

Many algorithms, such as MD5, DES, or PKCS#1, are eventually broken or subsumed by others, so TLS features *cryptographic agility*, enabling users to choose at runtime between different methods and algorithms for similar purposes. Ciphersuites and extensions are its main agility mechanisms; together with the protocol version, they control the method and algorithms for the key exchange and the transport layer. Older ciphersuites can be very weak, but even the latest ciphersuites may not guarantee security: as a cautionary tale, Brumley et al. [2011] report, exploit and fix a "bug attack" in the implementation of elliptic-curve multiplication within OpenSSL, which left many advanced ciphersuites exposed to attacks for years. Accordingly, our formal development fully supports cryptographic agility, in the spirit of Acar et al. [2010], and provides security relative to basic cryptographic assumptions (say, IND-CPA or PRF) on the algorithms chosen by the ciphersuite. Thus, we obtain security for connections with strong ciphersuites running side-by-side with insecure connections with weak ciphersuites.

Side Channels and Traffic Analysis Our API provides fine-grained control for fragmentation and padding; this enables applications to control the amount of information they leak via network traffic analysis. Our verification also explicitly handles many runtime errors, thus reflecting their potential use to leak secret information. Thus, our verification catches the padding oracle

attack of TLS 1.0 [Vaudenay, 2002, Canvel et al., 2003] as a type-abstraction error. We also independently caught the truncated-MAC attack reported by Paterson et al. [2011].

On the other hand, our verification does not account for timing. Following the standard, we only try to mitigate known timing channels by having a uniform flow, for instance ensuring that the same cryptographic operations are performed, both in normal execution and in error conditions.

1.2 Compositional, Automated Verification

To cope with the complexity of TLS and prove security on a large amount of code, we rely both on compositionality and on automation. We extend the cryptographic verification by typing approach of Fournet et al. [2011]. The main technical novelty is to keep track of conditional security using *type indexes* (see §3.2). For instance, the index of a TLS connection includes the algorithms and certificates used to establish the connection, so that we can specify the security of each connection relative to this context. Cryptographically, indexes are similar to session identifiers in the universal composability (UC) framework. Another central idea is to rely on *type abstraction* to specify confidentiality and integrity, enabling us to express our main security properties in just a few lines of typed declarations.

The core contribution of this work is our modular implementation of TLS and our compositional verification approach. Our presentation focuses on the main API and the interfaces of two core internal modules. The stateful authenticated encryption module (*StAE*), explained in §4, implements record-layer cryptography. For modes based on block ciphers, we provide length-hiding features as proposed and analyzed by Paterson et al. [2011]. The handshake module (*HS*) implements the key exchange mechanisms of TLS. We specify ideal typed interfaces for *StAE* and *HS* that suffice to prove application-level security for TLS. Our main formal contributions are to verify that the record layer securely implements the *StAE* interface for a range of authenticated encryption mechanisms (Theorem 4 in §4); the handshake protocol implements the *HS* interface, with security guarantees when using RSA and DH (Theorem 5 in §5); and the TLS protocol logic, dealing with application data, alerts, and multiple connections, securely implements our main API, given any secure implementations of *StAE* and *HS* (Theorem 6 in §6).

Prior Verification Work on TLS Implementations. We limit our discussion of related work to the verification of implementations; other works on formal aspects of TLS are discussed through the paper. To our knowledge, Bhargavan et al. [2012] present the only prior computational security theorems for a TLS implementation. They conduct extensive verification of the protocol logic by model extraction from F# to ProVerif [Blanchet, 2001] and CryptoVerif [Blanchet, 2006]. On the other hand, their Dolev-Yao models do not cover binary formats (excluding any bytestream, fragmentation and padding issue), nor the properties of the underlying algorithms, and their computational models cover only the cryptographic core of one ciphersuite. Their results are less precise than ours (notably as regards secrecy) and blind to the cryptographic weaknesses of TLS 1.0.

Chaki and Datta [2009] verify the SSL 2.0/3.0 handshake implementation in OpenSSL for authentication and secrecy properties by model checking. Their analysis finds rollback attacks but applies only to fixed configurations, and they assume a symbolic model of cryptography. Others [Jürjens, 2006, Avalle et al., 2011] verify Java implementations of the handshake protocol using logical provers, also in the symbolic model.

Contents The paper is organized as follows. §2 informally presents and evaluates our modular reference implementation. §3 explains our approach to cryptographic verification by typing. §4 handles length-hiding stream encryption. §5 deals with the handshake. §6 presents our main API and theorems for TLS. §7 discusses limitations of our approach and future work.

TLS is large and complicated, and so is any formal security statement on its implementation. We strive to give a precise description of our results using sample code and interfaces,

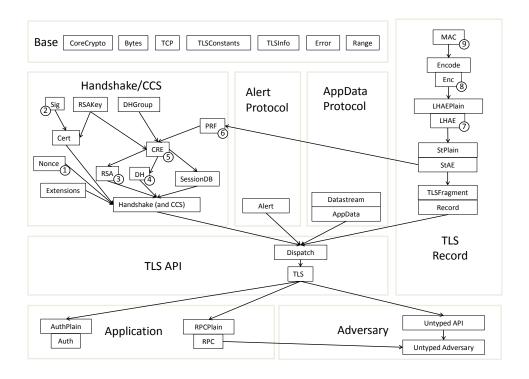


Figure 1: Modular implementation of TLS

but we necessarily omit many details. We refer to the standard for a complete protocol description, and to our full development at http://mitls.rocq.inria.fr/ for the annotated source code, a companion paper with additional cryptographic assumptions and proofs, and a discussion of attacks.

2 A Modular Implementation of TLS

2.1 API Overview

Our application interface (see Fig. 13 in §6) is inspired by typical APIs for TLS libraries and provides similar functionalities. It is thread safe, and does not allocate any TLS-specific thread, essentially leaving scheduling and synchronization in the hands of the application programmer. Cryptographically, we can thus treat our whole implementation as a probabilistic polynomial time (p.p.t.) module, to be composed with a main p.p.t. program representing the adversary.

Our reference implementation consists of a dynamically linked library (DLL) with an interface *TLSInfo* that declares various types and constants, e.g. for ciphersuites, and a main interface *TLS* for controlling the protocol. To use it, the application programmer provides a *DataStream* module that uses *TLSInfo* and defines the particular streams of plaintext application data he intends to communicate over TLS, and a main program that calls *TLS*. In addition, application code may use any other libraries and export its own interfaces.

Application code may create any number of TLS connections, as client or server, by providing some TCP connection and some local configuration that indicates versions, ciphersuites and certificates to use, and sessions to re-use. Our API returns a stateful connection endpoint (with an abstract type) that can then be used by the application to issue a series of commands, such as

read and write to communicate data once the connection is opened, rekey and rehandshake to trigger a new handshake, and shutdown to close the connection. Each command returns either a result, for instance the data fragment that has been read, or some event, for instance an alert, a certificate authorization request, or a notification that the current handshake is complete. At any point, the application can read the properties of its connection endpoints, which provide detailed local information about the current ciphersuites, certificates, and security parameters, bundled in a datatype named an epoch. A given connection may go through a sequence of different epochs, separated by complete handshakes, each with their own security parameters, so the application would typically inspect the new connection epoch when notified that the handshake is complete, and before issuing a write command for sending any secret data.

2.2 Modules and Interfaces

Our implementation is written in F#, a variant of ML for the .NET platform, and specified in F7 [Bengtson et al., 2011]. It is structured into 45 modules (similar to classes or components in other languages) each with an interface and an implementation. Each interface declares the types and functions exported by the module, copiously annotated with their logical specification.

We informally present the verification approach developed in the next sections. We use interfaces to specify the security properties of our modules and to control their composition. In particular, §3 explains how we use interfaces to express various cryptographic properties.

The F7 typechecker can verify each module independently, given as additional input a list of interfaces the module depends on. Assuming the specification in these interfaces, F7 verifies the module implementation and checks that it meets the specification declared in its own interface. Both tasks entail logical proof obligations, which are automatically discharged by calling Z3 [de Moura and Bjørner, 2008], an SMT solver. Our 'makefile' automates the process of verifying modules while managing their dependencies.

After verification, all F7 types and specifications are erased, and the module can be compiled by F#.

Our type-based cryptographic verification consists of a series of *idealization steps*, one module at a time, starting from nonces and the authentication of the public-key materials till the use of the record keys for authenticated encryption. The numbers in Fig. 1 indicate the order of idealization. Each step is conditioned by cryptographic assumptions and typing conditions, to ensure its computational soundness; it enables us to replace a concrete module implementation by a variant with stronger security properties; this variant can then be re-typechecked, to show that it implements a stronger *ideal interface*, which in turn enables further steps. Finally, we conclude that the idealized variant of our TLS implementation is both perfectly secure (by typing) and computationally indistinguishable from our concrete TLS implementation.

2.3 Modular Architecture for TLS

Fig. 1 gives our software architecture for TLS. Each box is an F# module, specified by a typed interface. These modules are (informally) grouped into components.

In the Base component, *Bytes* wraps low-level, trusted .NET primitive operations on byte arrays, such as concatenation; *TCP* handles network sockets, and it need not be trusted; *Core-Crypto* is our interface to trusted core algorithms, such as the SHA1 hash function and the AES block cipher; it can use different cryptographic providers such as .NET or Bouncy Castle. Other modules define constants, ciphersuite identifiers and binary formats; these modules are fully specified and verified. *TLSInfo* defines public data structures for sessions, connections and epochs (see §5) giving access for instance to the negotiated session parameters.

The TLS protocol is composed of two layers. The record layer is responsible for the secrecy and authenticity of individual data fragments, using the authenticated encryption mechanisms

described in §4. It consists of several modules: *Record* is TLS-specific and deals with headers and content types, whereas *StAE*, *LHAE* and *ENC* provide agile encryption functionalities, each parameterized by a plaintext module, as explained in §3. Finally, *MAC* provides various agile MAC functions on top of *CoreCrypto* and implements the ad hoc keyed hash algorithms of SSL 3.

The upper layer consists of four sub-protocols, respectively dealing with the handshake, change-cipher-spec signals (CCS), alerts, and application data. The *Dispatch* module interleaves the outgoing messages sent by these sub-protocols into a single stream of fragments, tagged with their content type, possibly splitting large messages into multiple fragments, and conversely dispatches incoming fragments to these protocols, depending on their content type. Not all possible message interleavings are valid; for instance application data should never be sent or accepted before the first handshake successfully completes (establishing a secure channel), and no data should be delivered after receiving a fatal alert. Except for these basic rules, the RFC does not specify valid interleavings; this complicates our verification and, as illustrated below, enables subtle attacks when combined with fragmentation. Dispatch relies on a state machine to enforce the safe multiplexing of sub-protocols; to this end, each sub-protocol signals any significant change in its own internal state. For instance, the handshake protocol signals the availability of new keys, the sending of its Finished message, and its successful completion. To our knowledge, our model is the first to account for this important aspect of TLS implementations. (In contrast, most handwritten cryptographic models cover a single, sequential trace of inputs and outputs for each role of the protocol—for instance an initial session establishment followed by a single data connection.)

The handshake protocol, detailed in §5, negotiates the connection parameters (such as protocol versions, ciphersuites, and extensions) and establishes the shared keys for the record layer. To this end, it relies on generic PRF modules and key exchange algorithms (e.g. RSA-based encryption and Diffie-Hellman exchange). In the TLS terminology, a *session* identifies a set of security parameters, the peers, and a shared *master secret*. Each *full handshake* yields a new session, with its own master secret. Instead, an *abbreviated handshake* resumes an existing session, retrieving its master secret from a local database. In both cases (full or abbreviated), a new *epoch* begins, with keys derived from the master secret together with some fresh random values. The same connection may rely on several successive epochs to refresh keys, or to achieve stronger peer authentication, possibly with different security properties. Conversely, several connections may resume from the same session. (For example, most web browsers open concurrent connections for getting the files that constitute a page.)

The alert protocol handles warnings and fatal errors; it tells the dispatcher when to close a connection.

The application-data protocol handles messages on behalf of the TLS application; it is parameterized by a *DataStream* module provided by the application.

At the toplevel, *TLS* implements our main API, described in §6. Like other mainstream APIs, it is designed to hide most internal details, while providing enough control to the application. The API is event based, meaning that each time the user invokes a function, the returned value can notify the user that an event occurred. It signals any security-relevant out-of-band events, for example explicitly asking for certificate authorization, or notifying a change of epoch. Simpler, more abstract interfaces may be programmed on top of it, for instance to implicitly handle (or reject) re-handshakes. Before evaluating our implementation, we discuss two attacks involving fragmentation and multiple epochs.

Renegotiating Peer Identities (an existing attack) Ray [2009] presents an attack exploiting the mis-attribution of application data to epochs. Until a a recent protocol extension [Rescorla et al., 2010], TLS did not cryptographically link successive epochs on the same connection: as each handshake completes, the two parties agree on the new epoch, but not necessarily on prior epochs. Their man-in-the-middle attack proceeds as follows: when a target client tries to connect to a server, the attacker holds the client connection, performs a handshake with the

Versions	SSL 3.0; TLS 1.0; TLS 1.1; TLS 1.2
Key Exchange	RSA; DHE; DH_anon
Cipher	NULL; RC4_128; 3DES_EDE_CBC;
	AES_128_CBC; AES_256_CBC
MAC	NULL;MD5;SHA;SHA256;SHA384
Extensions	Renegotiation Indication

(a)

Component	F# (LOC)	F7 (LOC)	F7 (S)
Base	945	581	11
TLS Record	826	511	77
Handshake/CCS	2 400	777	413
Alert Protocol	184	119	105
AppData Protocol	139	113	34
TLS API	640	426	309
Total	5 134	2 527	949
	(b)		

Figure 2: 2(a): Implemented features and algorithms, 2(b): Code size and verification time.

server, sends some (partial) message to the server, then forwards all client-server traffic. As the client completes its first handshake, the server instead enters its second epoch. If the server ignores the change of epoch, then it will treat the message injected by the attacker concatenated with the first message of the client as a genuine message of the client.

Surprisingly, existing TLS APIs have no reliable mechanism to notify epoch changes, even when the peer identity changes. Instead, the extension implicitly authenticates prior epochs in Finished messages [Rescorla et al., 2010]. We implement this extension, and in addition, our API immediately notifies any epoch change, and separately tracks application data from different epochs.

Alert fragmentation (a new attack) We discovered another, similar interleaving attack, against all versions of TLS, this time involving the alert protocol. Unlike application data, alert messages can be sent and received before completing the first handshake. Unlike handshake messages, alert messages are not included in the Finished message computation. Alert messages are two bytes long, hence they can also be fragmented by the attacker. Our attack proceeds as follows: when a client-server connection begins, the attacker injects a one-byte alert fragment x during the first handshake; according to the standard, this byte is silently buffered; any time later, after completion of the handshake, as the first genuine 2-byte alert message yz is sent on the secure connection, the alert xy is received and processed instead. This clearly breaks alerts authentication.

Experimentally, we confirmed that at least OpenSSL is subject to this attack, transforming for instance a fatal error or a connection closure into an ignored warning, while other implementations reject fragmented alerts—a simple fix, albeit against the spirit of the standard. Our implementation simply checks that the alert buffer is empty when a handshake completes, and otherwise returns a fatal error.

2.4 Experimental Evaluation

Our implementation currently supports the protocol versions, algorithms, and extensions listed in Fig. 2(a), and hence all the ciphersuites obtained by combining these algorithms. Conversely, our implementation does not yet support elliptic curve algorithms, AEAD ciphers such as AES-GCM, most TLS extensions, or TLS variants such as DTLS.

Interoperability We tested interoperability against the command line interface of OpenSSL

Ciphersuite			F# (BC)		OpenSSL		Oracle JSSE	
KEX	Enc	MAC	HS/s	MiB/s	HS/s	MiB/s	HS/s	MiB/s
RSA	RC4	MD5	305.25	30.17	292.04	226.51	431.66	53.34
RSA	RC4	SHA	291.37	27.85	288.74	232.42	446.69	39.65
RSA	3DES	SHA	267.09	8.40	283.04	22.95	421.59	8.34
RSA	AES128	SHA	278.71	18.54	285.35	234.41	419.20	27.58
RSA	AES128	SHA256	278.71	16.50	281.92	128.33	432.70	23.69
RSA	AES256	SHA	291.37	16.86	282.89	204.47	-	-
RSA	AES256	SHA256	267.09	15.16	307.72	119.42	_	-
DHE	3DES	SHA	20.16	8.37	58.07	22.99	45.72	8.21
DHE	AES128	SHA	20.41	18.59	57.06	244.30	46.08	27.72
DHE	AES128	SHA256	19.99	16.45	58.33	128.34	45.03	23.84
DHE	AES256	SHA	20.29	16.72	56.83	203.01	-	-
DHE	AES256	SHA256	20.16	14.86	59.52	120.96	-	-

Figure 3: Performance benchmarks (OpenSSL 1.0.1e as server).

1.0.1e and GnuTLS 3.1.4, and against the NSS 3.12.8 and the Oracle JSSE 1.7 libraries. We also implemented the .NET Stream interface on top of our TLS API, used it to program a multi-threaded HTTPS server, and tested it against Firefox 16.0.2, Safari 6.0.2, Chrome 23.0.1271.64 and Internet Explorer 9.0.5 web browsers, using different protocol versions and ciphersuites. Conversely, we programmed and tested an HTTPS client against an Apache 2.2.20-mod-ssl web server. Our implementation correctly interoperates, both in client and in server mode, with all these implementations, for all the protocol versions and ciphersuites we support. Of these, NSS only implements up to TLS 1.0 and Oracle JSSE does not support AES256. Our interoperability tests included session resumption, rekeying, and renegotiation.

Performance Evaluation We evaluate the performance of our implementation, written in F# and linked to the Bouncy Castle C# cryptographic provider, against two popular TLS implementations: OpenSSL 1.0.1e, written in C and using its own cryptographic libraries, and Oracle JSSE 1.7, written in Java and using the SunJSSE cryptographic provider. Our code also consistently outperforms the rudimentary TLS client distributed with Bouncy Castle.

We tested clients and servers for each implementation against one another, running on the same host to minimize network effects. Figure 3 reports our results for different clients and ciphersuites with OpenSSL as server. We measured (1) the number of Handshakes completed per second; and (2) the average throughput provided on the transfer of a 400 MB random data file. (Server-side results are similar.) For RSA key exchange, our implementation has a handshake rate similar to that of OpenSSL but slower than Oracle JSSE. Our throughput is significantly lower than OpenSSL and is closer to Oracle JSSE. The numbers for throughput and for DHE key exchanges are closely linked to the underlying cryptographic provider, and we pay the price of using Bouncy Castle's managed code. (Using instead the .NET native provider increases the throughput by 20% but hinders portability.)

Our reference implementation is designed primarily for modular verification, and has not (yet) been optimized for speed. Notably, our code relies on naïve data structures that facilitate their specification. For example, we represent bytes using functional arrays, which involve a lot of dynamic allocation and copying as record fragments are processed. A trusted library implementing infix pointers to I/O buffers with custom memory management would improve performance, with minimal changes to our verified code, but we leave such optimizations as future work.

Code Size and Verification Time Compared with production code, our implementation is smaller; it has around 5 KLOC excluding comments, compared with about 50 KLOC for OpenSSL (only TLS code) and 35 KLOC for Oracle JSSE. This different is due partly to the fact that we support fewer ciphersuites and extensions; the rest can be attributed to the brevity of F# code. Still, we believe ours is the first cryptographic verification effort at this scale. Fig. 2(b)

gives the size of each component in our implementation, the size of its F7 specification, and the verification time for the typechecked components. Overall, typechecking the whole implementation takes 15 minutes on a modern desktop.

3 Cryptographic Security by Typing

We verify TLS using F7, a refinement typechecker for F#. In addition to ordinary type safety (preventing e.g. any buffer overflow) it enables us to annotate types with logical specifications and to verify their consistency by typing. Its core type system Bengtson et al. [2011] has been extended in several directions Bhargavan et al. [2010], Swamy et al. [2011], Backes et al. [2009, 2010, 2012]; in particular Swamy et al. [2011] provide a mechanized theory for a language that subsumes F7. We follow the notations and results of its probabilistic variant Fournet et al. [2011], presented below.

F7 Types A program is a sequential composition of modules, written $A_1 \cdot A_2 \cdot \ldots \cdot A_n$. Each module has a typed interface that specifies the types, values, and functions it exports. A module is well-typed, written $I_1, \ldots, I_\ell \vdash A \leadsto I$, when it correctly implements I using modules with interfaces I_1, \ldots, I_ℓ . A program is well-typed when its modules are well-typed in sequence. The core typing judgment $I \vdash e : t$ states that expression e has type t in typing environment t. Types t include standard F# types like integers, references, arrays and functions, plus refinement types and abstract types.

Logical refinements Let ϕ range over first-order logical formulas on F# values. The refinement type $x:t\{\phi\}$ represents values x of type t such that formula ϕ holds (the scope of x is ϕ). For instance, $n:\inf\{0 \le n\}$ is the type of positive integers. Formulas may use logical functions and predicates, specified in F7 interfaces or left uninterpreted. For instance, let 'bytes' abbreviate the type of byte arrays in F#; its refinement b: bytes $\{Length(b)=16\}$, the type of 16-byte arrays, uses a logical function Length on bytes. and, to verify that byte arrays have this type, it may be enough to specify Length for empty arrays and concatenations. Refinements may specify data formats as above (for integrity) and also track runtime events (for authenticity). For instance, c: $cert\{Authorized(u,c)\}$ may represent an X.509 certificate that user u has accepted by clicking on a button. Formally, such security events are introduced as logical assumptions (assume ϕ) in F# code and F7 interfaces; conversely, they may appear in verification goal, expressed as assertions (assert ϕ). Logical specifications and assumptions must be carefully written and reviewed, since they condition our security interpretation of types [see e.g. Bhargavan et al., 2010, Swamy et al., 2011].

Abstract Types An interface may declare a type as abstract (e.g. **type** key) and keep its representation private (e.g. 16-byte arrays); typing then ensures that any module using this interface will treat key values as opaque, thereby preserving their integrity and secrecy. Conversely, the module that implements key would include a concrete type declaration, e.g. **type** key = b:bytes $\{Length\{b\} = 16\}$, and use it to implement the rest of the interface. Besides, abstract types may themselves be indexed by values, e.g. **type** (;id:t)key is the type of keys indexed by a value id of type t, which may indicate the usage of those keys; typing then guarantees that any module using the interface won't mix keys for different usages.

The rest of the type system tracks refinements and abstract types. For example, the dependent function type $x:t\{\phi\}\to y:t'\{\phi'\}$ represents functions with pre-condition ϕ and post-condition ϕ' (the scope of x is ϕ , t' and ϕ'), and both t and t' may be indexed abstract types. We will see various examples in the types for authenticated encryption below.

Safety and Perfect Secrecy in F7 (Review) Fournet et al. [2011] formalize a probabilistic variant of F7 and develop a framework for the modular cryptographic verification of protocols coded in F#. (Küsters et al. [2012] adopt a similar approach for programs in Java.) We recall their main theorems.

A program is *safe* if, in every run of the program, every **assert** logically follows from prior **assumes**. The main property of the type system is that well-typed expressions are always safe.

Theorem 1 (Type Safety [Fournet et al., 2011]) If $\varnothing \vdash A : t$, then A is safe.

Perfect secrecy is specified as probabilistic equivalence: two expressions A_0 and A_1 are equivalent, written $A_0 \approx A_1$, when they return the same distribution of values. We use abstract types to automatically verify secrecy, as follows. Suppose a program is written so that all operations on secrets are performed in a pure (side-effect free) module P that exports a restrictive interface I_α with an abstract type α for secrets (concretely implemented by, say, a boolean). By typing, the rest of the program can still be passed secrets, and pass them back to P, but cannot directly access their representation. For instance, the rest of the program can never branch on a secret value. With suitable restrictions on I_α , the result of the program then does not depend on secrets and their operations:

Theorem 2 (Secrecy by Typing [Fournet et al., 2011]) If $\varnothing \vdash P_b \leadsto I_\alpha$ for b=0,1 and $I_\alpha \vdash A : bool$, then $P_0 \cdot A \approx P_1 \cdot A$.

Intuitively, the program A interacts with different secrets, kept within P_0 or P_1 , but it cannot distinguish between the two.

Theorem 2 generalizes from single types α to families of indexed types, intuitively with a separate abstract type at every index. The formal details are beyond the scope of this paper; we refer to Swamy et al. [2011] for a similar development.

In Theorems 1 and 2, the module A may be composed of libraries for cryptographic primitives and networking, protocol modules, and the adversary. This adversary can be treated as an untrusted 'main' module, simply typed in F#, without any refinement or abstract type. In contrast, the internal composition and verification of the other modules of the program can rely on and are in fact driven by typed F7 interfaces.

Asymptotic Safety and Secrecy To model computational security for cryptographic code, [Fournet et al., 2011] also defines asymptotic notions of safety and secrecy for expressions A_{η} parameterized by a security parameter η , which is treated as a symbolic integer constant and is often kept implicit, writing A instead of $(A_{\eta})_{\eta \geq 0}$. Asymptotic safety states that the probability of an assertion failing in A_{η} is negligible. The corresponding secrecy notion is stated in terms of asymptotic equivalence: two closed boolean expressions A_0 and A_1 (implicitly indexed by η) are asymptotically equivalent, written $A_0 \approx_{\epsilon} A_1$, when the statistical distance $\frac{1}{2} \sum_{M=true,false} |Pr[A_0 \downarrow M] - Pr[A_1 \downarrow M]|$ is negligible. A trace property of a protocol C can be expressed as the asymptotic safety of the composition $C \cdot A$ of the protocol with any p.p.t. adversary A. These asymptotic notions apply only to modules that meet polynomial restrictions, so that all closed programs resulting from their composition always terminate in polynomial time. (See Küsters et al. [2012] for a detailed discussion of polynomial-time notions for code-based simulation-based security.)

3.1 Games, Ideal Functionalities, and Typed Interfaces.

We now explain how to use F7 typing to model cryptographic primitives and protocols, using authenticated encryption (AE) as a running example—see $\S 4$ and $\S 6$ for its TLS elaborations. Let C be a module that implements a cryptographic functionality or protocol. We may define security for C in three different styles: using games, ideal functionalities, or ideal interfaces. In this section, we assume that C is keyed, but our approach also applies to more complex, stateful functionalities. To begin with, we suppose that C manages a single key internally and does not allow for key compromise.

We define an interface I_C with two functions for encryption and decryption, for now assuming that plaintexts and ciphers are fixed-sized byte arrays. The key is kept implicit, so encryption

takes a plaintext and returns a cipher; Conversely, decryption takes a cipher and returns a plaintext option, that is, either some plaintext or none, in case of decryption error.

```
type cipher = bytes

val ENC: p:plain \rightarrow c:cipher

val DEC: c:cipher \rightarrow o:plain option
```

Games Games provide oracle access to C; this may be programmed as a module G with an interface I_G that exports oracle functions. Games come in two flavors: (1) Games with a winning condition, which can be expressed by the adversary breaking a safety assertion, (2) Left-or-right games, in which the adversary has to guess which of the two variants G_0 or G_1 of the game it is interacting with. In our framework these two variants are defined as follows:

Definition 1 (1) C is G-game-secure if for all p.p.t. expressions A with no assume or assert such that $I_G \vdash A$: unit, the expression $C \cdot G \cdot A$ is asymptotically safe. (2) C is (G_0, G_1) -game-secure if for all p.p.t. expressions A with $I_G \vdash A$: bool, we have $C \cdot G_0 \cdot A \approx_{\epsilon} C \cdot G_1 \cdot A$.

Typical games for modeling the authenticity and confidentiality of AE are *INT-CTXT* and *IND-CPA*. The former requires that the adversary forge a valid ciphertext; the latter requires that an adversary that freely chooses (x_0, x_1) cannot distinguish between encryptions of x_0 and encryptions of x_1 . In our formalism these game-based security properties are expressed as G_{CTXT} -game-security and (G_0, G_1) -game-security, using the following games coded in F# $(b \in \{0, 1\})$:

```
G_{\text{CTXT}} \stackrel{\triangle}{=} \begin{array}{ll} \textbf{let } log = \textbf{ref } [] & \textbf{let } dec \ c = \textbf{match } DEC \ c \ \textbf{with} \\ \\ \textbf{let } enc \ p = & | None \rightarrow None \\ \\ \textbf{let } c = ENC \ p \ \textbf{in} \\ \\ log := c ::: llog; \ c & \textbf{assert} (List.mem \ c \ !log); Some(x) \end{array} \qquad G_b \stackrel{\triangle}{=} \begin{array}{ll} \textbf{let } enc \ x_0 \ x_1 = ENC \ x_b. \\ \\ \textbf{let } enc \ x_0 \ x_1 = ENC \ x_b. \\ \\ \textbf{assert} (List.mem \ c \ !log); Some(x) \end{array}
```

For G_{CTXT} the interface I_G exports *enc* and *dec* (but not log). For G_0 and G_1 it exports only *enc*. (See Fournet et al. [2011] for further examples of games coded in F#.)

Ideal Functionalities with Simulators An ideal functionality F for C implements the same interface I_C but provides nicer properties. F only needs to implement C partially; the rest of the implementation that is not security critical may be provided by a simulator S, which is only required to exist.

Definition 2 C is F-functionality-secure if there is a simulator S such that, for all p.p.t. expressions A with $I_C^i \vdash A$, we have $C \cdot A \approx_{\epsilon} S \cdot F \cdot A$.

In the spirit of conditional reactive simulatability [Backes et al., 2008], we may specify conditional emulation, by demanding that A be well typed with respect to an ideal interface I_C^i annotated with pre-conditions. This allows us, e.g., to give an ideal functionality for CPA secure encryption.

For primitives such as AE, we may design F so that C itself is a valid simulator, i.e. $C \cdot A \approx_{\epsilon} C \cdot F \cdot A$. We refer to this as self-simulation.

Definition 3 C is F-functionality-secure in self-simulation if for all p.p.t. expressions A with $I_C^i \vdash A$ we have $C \cdot A \approx_{\epsilon} C \cdot F \cdot A$.

Intuitively, emulating such a functionality corresponds to being secure with respect to a left-or-right game, in which the left game just does forwarding and the right game applies the filter F.

Within our TLS implementation we define such left-right variants using a compile flag **#if** ideal, as in the following example for authenticated encryption:

 G_0 is the code compiled with *ideal* unset and G_1 is the same code with *ideal* set.

Ideal Interfaces Instead of code, we may use types to express perfect security properties. For AE, for instance, the ideal interface below specifies ciphertext integrity (*INT-CTXT*):

```
val ENC: p:plain \rightarrow c:cipher {ENCrypted(p,c)}
val DEC: c:cipher\rightarrow o:(plain option)
{\forall p. o=Some(p) \Leftrightarrow ENCrypted(p,c)}
```

This interface is more precise than I_C : *ENC* now has a post-condition *ENCrypted*(p,c) stating that its result c is an encryption of its argument p. (*ENC* may assume this as an event.) Hence, the postcondition of *DEC* states that decryption succeeds (that is, returns *Some* p for some plaintext p) only when applied to a cipher produced by *ENC* p.

A module is secure with respect to an ideal interface I_C^i when it asymptotically implements it, in the following sense:

Definition 4 C is I_C^i -interface-secure if there exists a module C^i with $\vdash C^i \rightsquigarrow I_C^i$ such that, for all p.p.t. expressions A with $I_C^i \vdash A$, we have $C \cdot A \approx_{\epsilon} C^i \cdot A$.

For instance, one may use an ideal functionality F such that $F \rightsquigarrow I_C^i$. The advantage of type-based security is that one can then automatically continue the proof on code that uses I_C^i .

As indicated above, there are obvious connections between games, ideal functionalities and ideal interfaces, and under certain conditions one can prove these definitions equivalent. When it is clear from the context whether we talk about games, functionalities, or interfaces, we simply write G-secure, F-secure, and I-secure. I_C^i -security implies F-security if the typing properties of I_C^i is sufficient to guarantee that $C^i \cdot A \approx_{\epsilon} C^i \cdot F \cdot A$.

PROOF: I_C^i -security gives us $C \cdot A \approx_{\epsilon} C^i \cdot A$. From the second premise we conclude that $C \cdot A \approx_{\epsilon} C^i \cdot F \cdot A$. So C^i is a valid simulator. For a proof of self-simulation, one can use I_C^i -security a second time, now with $A' = F \cdot A$ to conclude that $C \cdot A \approx_{\epsilon} C \cdot F \cdot A$.

Secrecy using Ideal Interfaces To define confidentiality using types, we introduce concrete and ideal interfaces for the module that defines plaintexts for encryption:

```
Definition 5 A plain interface I_{Plain} is of the form type \ repr = b:bytes \{Length(b) = plainsize\} type \ plain val \ repr: plain \rightarrow repr val \ plain: repr \rightarrow plain
```

The type repr gives the representation of plaintexts, whereas the type plain is abstract, with functions repr and plain to convert between the two. (These may be implemented as the identity function.) The ideal plain interface I^i_{plain} is I_{plain} without these two functions. Intuitively, removing them makes the interface parametric in type plain, so that we can apply Theorem 2. Using ideal plain interfaces, we give an interface-based definition of secrecy.

Definition 6 C is $I^i_{Plain} \sim I^i_C$ -secure when there exists a module C^i with $I^i_{Plain} \vdash C^i \sim I^i_C$ such that, for all p.p.t. modules P with $\vdash P \sim I^i_{Plain}$, $\vdash P \sim I_{Plain}$, and A with I_{Plain} , $I^i_C \vdash A$, we have $P \cdot C \cdot A \approx_{\epsilon} P \cdot C^i \cdot A$.

Parametricity guarantees both plaintext secrecy and integrity (but not ciphertext integrity). For example, a protocol using AE may define $type\ plain = m:repr\{Msg(m)\}$ where Msg is the protocol specification of an authentic plaintexts and then rely on typing to ensure authenticity of decrypted plaintexts.

Equivalence of games, ideal functionalities, and ideal interfaces (illustrated for AE). For authenticated encryption one can show that all three definitional styles—game based, functionality based and interface based—are equivalent. In particular, $C \cdot F$ has the required typing properties. F corrects false-decryptions and encrypts zeros instead of plaintexts. This guarantees that it is parametric and meets its refinement typing.

Conversely these typing properties are sufficient to guarantee that $C^i \cdot F \cdot A \approx C^i \cdot A$. Parametricity guarantees equivalence for the module in which C^i is handed zeros instead of plaintexts, and the refinement types statically ensure that F makes a correction if and only if the same correction is made by C^i .

Moreover, F-functionality-security is equivalent to (G_0,G_1) -game-security where the left game only does forwarding and the right game applies the filter F. This combined authenticated encryption game which simultaneously models authenticity and secrecy (see, e.g., Paterson et al. [2011]) can in turn be shown equivalent to being secure w.r.t. both the INT-CTXT and IND-CPA games described above.

3.2 Indexes for Multi-instance, Agility, and Corruption

Multi-instance functionalities Ideal functionalities and interfaces compose in the following intuitive sense: if the interfaces I_C and $I_{C'}$ are disjoint, C is I_C^i -secure, and C' is $I_{C'}^i$ -secure, then $C \cdot C'$ is $I_{C'}^i$ -secure, and similarly with functionalities.

Rather than a fixed number of modules, we may use a module that support multiple, dynamic instances, via a code transformation that adds an *index* value (plus e.g. a key) to every call. (Software libraries are typically multi-instance.) For a keyed primitive, this module may generates a key at each call to some function GEN: $id:index \rightarrow (;id)k$. The user provides the index, and type safety guarantees that materials with different indexes are not mixed. Instances may also differ, e.g. in their choice of plaintext lengths. For example, an ideal multi-instance interface for AE is:

```
type (;id:index)key

val GEN: id:index \rightarrow (;id)key

val ENC: id:index \rightarrow (;id)key \rightarrow p:(;id)plain\rightarrow

c:cipher {ENCrypted(id,p,c)}

val DEC: id:index \rightarrow (;id)key \rightarrow c:cipher \rightarrow

o:(;id)plain option { \forall p. \ o = Some(p) \Leftrightarrow ENCrypted(id,p,c) }
```

This interface is parameterized by a plain module that defines an indexed abstract type (;id:index)plain, and uses an ENCrypted predicate with an extra index argument. Some multi-instance interfaces rely on usage restrictions that cannot be enforced by typing. We document these restrictions as side conditions. For instance, to achieve CTXT, we would usually require that users never generate two keys with the same index.

Definition 7 A program A is a restricted user of I_C^i when $I_C^i \vdash A$ and A calls GEN with pairwise distinct indexes.

As an important technicality, it is often sufficient to prove security against adversaries A that generate a single key.

To establish a self composition result for multi-instance cryptographic primitives we consider what it means for it to be secure with respect to a single session adversary which meets the following restriction.

Definition 8 A program A is a single-instance user of I_C^i if $I_C^i \vdash A$ and A generates a single key.

The two restrictions on A give rise to the following two definitions of security.

Definition 9 A multi-instance C primitive is multi-instance (single-instance) F-secure, when, for all p.p.t. restricted (respectively single-instance) users A with $I_C^i \vdash A$ there exists a simulator S such that

$$C \cdot A \approx_{\epsilon} S \cdot F \cdot A$$
.

Single-session security implies multi-instance security under some isolation conditions on C and F. This follows from single instance security being a sufficient condition for universal composability [Canetti, 2001].

Theorem 3 (Multi-instance composition) If for each id, C behaves like some isolated module C_{id} and for the same id, F behaves like some isolated module F_{id} that calls C_{id} , then single-instance F-security implies multi-instance F-security.

Weak cryptographic algorithms Since indexed types keep different instances separated, we may as well use *different algorithms*, as long as they meet the same interface. For example, the index may include the name of the algorithm. Interestingly, this provides support for dealing with weak cryptographic algorithms, that is, algorithms that do not meet their specified security property. To this end, we introduce a predicate on indexes, *Strong(id)*, that holds when the algorithm is cryptographically secure, and we refine our ideal interface so that it offers security guarantees only at strong indexes.

For AE, we have two security properties, so we introduce predicates StrongAuth for authenticity and Strong for authenticated encryption. Hence, our postcondition of DEC now is $\{StrongAuth(id) \Rightarrow (\forall p.o = Some(p) \Leftrightarrow ENCrypted(id,p,c))\}$ We also generalize our ideal plain interface, leaving the plain and repr functions available, but with preconditions that restrict their usage to weak algorithms:

```
val plain: id:index\{ not(StrongAuth(id)) \} \rightarrow repr \rightarrow (;id)plain val repr: id:index\{ not(Strong(id)) \} \rightarrow (;id)plain \rightarrow repr
```

Intuitively, this enables AE to forge ciphertexts (or access plaintexts) at weak indexes, reflecting the fact that we do not have cryptographic security for their concrete algorithms. For programming ideal functionalities, we also introduce a specification function $strong: id:index \rightarrow b:bool\{b=true \Leftrightarrow Strong(id)\}$. For AE, for instance, the ideal functionality would encrypt zeros and decrypt by table lookups when $strong\ id$, and use the concrete algorithms otherwise. Of course, concrete implementations do not rely on this function.

Key compromise Cryptographic keys can be corrupted. As a further refinement of our interfaces, we consider two forms of key compromises: the leakage of honestly generated keys, and adversarially chosen keys. To this end we introduce a predicate on indexes, Corrupt(id), that holds when keys are corrupted. To provide the adversary with the possibility to compromise keys we extend our indexed interfaces I_C^i with functions

and we adapt our ideal interfaces to provide security guarantees conditioned by the predicate not(Corrupt(id)), e.g., for AE, the postcondition of DEC becomes $\{not(Corrupt(id)) \land StrongAuth(id) \Rightarrow (\forall p.\ o = Some(p) \Leftrightarrow ENCrypted(id,p,c))\}$. We also introduce a specification function corrupt: id: $index \rightarrow b$:bool $\{b$ =**true** $\Leftrightarrow Corrupt(id)\}$ for programming ideal functionalities.

As noted, e.g., by Backes and Pfitzmann [2004], Küsters and Tuengerthal [2009], an idealized module C^i that first encrypts a message and then leaks a key cannot be both indistinguishable from a real encryption scheme C and parametric in the message. Given a ciphertext that is

independent of the message, efficient encryption schemes simply do not add enough ciphertext entropy to allow the simulation of adaptive corruptions. Schemes based on interaction, keys of the size of the message, and random oracles are the notable exception [Nielsen, 2002]. To avoid the commitment problem, we require *Corrupt* and *corrupt* to be monotonic, and fixed after the first encryption of a secret message.

In our TLS formal development, indexes are similar, but they keep track of more detailed information, for instance about the ciphersuite and certificates used in the handshake to generate the keys. In $\S 4$, we will use two main predicate on indexes, Safe that guarantees both authenticity and secrecy for the transport layer, and Auth that guarantees authenticity but not necessarily secrecy, logically defined as $Auth(id) \stackrel{\triangle}{=} not(Corrupt(id)) \land StrongAuth(id)$ and $Safe(id) \stackrel{\triangle}{=} not(Corrupt(id)) \land Strong(id)$. For simplicity, we do not model the independent corruption of connections after key establishment, so the Corrupt predicate will be determined by the handshake, as the negation of its Honest predicate on long-term keys.

Lemmas established by typechecking In the rest of the paper, we rely on numerous typing lemmas, established by running F7 on the corresponding series of files—this task is automated by the main *Makefile* in our source distribution.

For each typechecking entry in this Makefile, with target of the form $<\!Module>.tc7$ when typechecking $<\!Module>$ with the #ideal flag set, we refer to the resulting typing lemma by the name of the target. Taking the example of MAC, a module that depends on the declarations of TLSInfo and that implements message authentication, with an ideal typed interface I^i_{MAC} that expresses INT-CMA and a simpler typed interface I^{unsafe}_{MAC} that only enforces key abstraction, such a lemma may be explicited stated as:

Lemma 1 (*MAC.tc7*)
$$I_{TLSInfo} \vdash MAC^i \leadsto I_{MAC}^i$$
 and $I_{TLSInfo} \vdash MAC \leadsto I_{MAC}^{unsafe}$.

and is proved by successfully running *make MAC.tc7*. (The second, simpler typing judgment follows by considering the case where *Safe(id)* is defined as **false**).

As informally explained in §2.2, the concrete typing lemmas may be used to justify idealization steps (e.g. just checking that keys are abstract), while the ideal lemmas may be used to type larger idealized constructions. These typing lemmas can be systematically composed as we build larger functionalities; for instance, the lemma below may be obtained as corollaries of typing Lemmas M_1 .tc7 till M_n .tc7 with the appropriate chaining of interfaces.

Lemma 2 (Ideal
$$M_1^i \cdot M_n^i$$
) $I_{M_0}^i \vdash M_1^i \cdot \ldots \cdot M_n^i \leadsto I_M^i$.

4 Authenticated Encryption for TLS Streams

We briefly describe the record layer, explain the new length-hiding features of our API, then outline our results for authenticated encryption in TLS.

Fragment; Compress; MAC; Pad; then Encrypt For each connection epoch, the transport layer runs two independent instances of stateful authenticated encryption (StAE) for communicating sequences of data fragments in both directions. The handshake creates these instances according to the suffix of the negotiated ciphersuite (after WITH), and provides them with adequate keying materials. In this section, we consider only the usual MAC-then-encrypt ciphersuites, parameterized by a symmetric encryption algorithm (3DES, AES, or RC4) and a MAC algorithm (e.g., HMAC with SHA1); our implementation also supports all authentication-only ciphersuites and has a placeholder for GCM encryption.

From protocol messages down to network packets, StAE proceeds as follows: (1) the message is split into fragments, each containing at most 2^{14} bytes; (2) each fragment is compressed using the method negotiated during the handshake, if any; (3) each fragment is appended with a MAC over its content type, protocol version, sequence number, and contents; (4) when using a block cipher, each fragment is padded, as detailed below; (5) the resulting plaintext is encrypted;

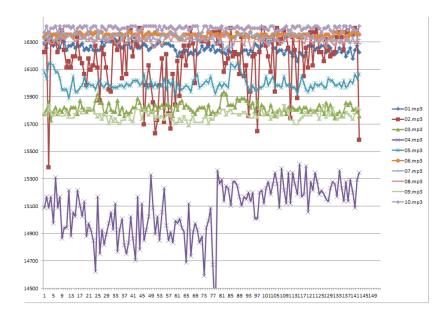


Figure 4: Wire size of compressed-then-encrypted TLS fragments for 10 different mp3 files. X-axis is the fragment number for each file; Y-axis is the size, in bytes, of the compressed-then-encrypted fragment observed on the network. The 288 bytes first fragment of each file, fingerprinting the file type, is not plotted because it is out of range for this graph.

(6) the ciphertext is sent over TCP, with a header including the protocol version, content type, and length.

The details of fragmentation and padding are implementation dependent, but those details matter inasmuch as they affect cryptographic security and network traffic analysis.

4.1 Traffic Analysis and Length Hiding

Traffic Analysis and Fingerprinting Even with perfect cryptography, traffic analysis yields much information about TLS applications [Dyer et al., 2012]. For example, compression may reveal redundancy in the plaintext when both plaintext and ciphertext lengths are known [Kelsey, 2002]; this suffices to break any IND-CPA based notion of secrecy. More surprisingly, TLS first fragments then compresses, hence *sequences* of ciphertext lengths may leak enough information to identify large messages being transferred. Thus, we implemented a new attack showing that an eavesdropper can uniquely identify JPG images and MP3 songs selected from a database, simply by observing short sub-sequences of ciphertext lengths. The attack is most effective against RC4 ciphersuites, but also succeeds against block ciphers with minimal padding.

We display in Fig. 4 the fingerprints of 10 MP3 files downloaded using Chrome from an OpenSSL server, a client-server configuration that negotiates compression by default. Although each file transfer involves more than 150 fragments, just 3 successive fragment lengths suffice to uniquely identify each song. Accordingly, our implementation disables compression, and our formal results apply only to connections where TLS-level compression is disabled.

Length Hiding. TLS is not designed to prevent traffic analysis, but it does provide countermeasures when using a block cipher: padding before encryption hides the actual plaintext length and, by inserting extra padding beyond the minimal required to align to the next block boundary, one can hide a larger range of plaintext lengths. The padding may be any of the following 256 arrays [|0|], [|1;1|], ..., [|255;...;255|] as long as the resulting plaintext is block-aligned. Most implementations use minimal padding; others, such as GnuTLS [Mavrogiannopoulos and Josef-

sson, 2011], randomly select any of the correct paddings, but per-fragment padding schemes are often statistically ineffective Dyer et al. [2012].

A Length-Hiding TLS API Our API lets applications hide the length of their messages by indexing them with a range m..n where $0 \le m \le n$. Intuitively, an observer of the encrypted connection may learn that the plaintext fits within its range, while its actual length remains secret.

Consider for example a website that relies on personalized cookies, containing between 100 and 500 bytes. The website may give cookies the indexed abstract type (;(100,500))*data*, hence requesting that their actual length be hidden. The range (100,500) is treated as public, and suffices to determine fragmentation and padding. If the connection uses a block cipher, say AES_128_CBC_SHA, then any value of this type can be uniformly split, MACed, encoded, and encrypted into two fragments of 36 blocks each.

Our implementation follows a simple fragmentation and padding algorithm: given a range m..n, we compute first the minimal number of fragments needed to include up to n-m bytes of additional padding, then the maximal length p of the first fragment. Then, unless p=n, we use **let** (f,rest)= DataStream.split 1 p (m-1) (n-p) text then send the fragment f and iterate on rest. The actual sizes of text, f, rest, and the padding added to obtain an encoded fragment of size p remain provably secret (thanks to type abstraction) and do not influence the size of the fragment on the wire. Any implementation of the split function in DataStream must satisfy the following interface:

```
val concat: m0:nat → n0:nat { m0 <= n0 } → 
 m1:nat → n1:nat { m1 <= n1 } → 
 b0: (m0,n0) data → b1: (m1,n1) data → 
 b:(m0+m1, n0+n1) data { b0 @ | b1 = b } 
 val split: m0:nat → n0:nat { m0 ≤ n0 } → 
 m1:nat → n1:nat { m1 ≤ n1 } → b:(;m0+m1, n0+n1) data → 
 b0: (;m0,n0) data * b1: (;m1,n1) data { b0 @ | b1 = b }
```

On the receiving end of a connection, the same length-hiding specification applies: as incoming TCP packets are processed, the application is notified of the arrival of "some" bytes, with a public range size that depends only on the ciphersuite and the size of those wire packets. Continuing with our example, the receiver would get two data chunks, each with a size range of 0..250.

Applications built on top of this LH mechanism are responsible for specifying sensible ranges and thus control the shape of the network conversation. (They can still trivially leak the plaintext length, for instance by emitting a separate network event for every sent or received byte.) How to program secure applications on top of our API that do not leak privacy sensitive length-information is an interesting question outside the scope of this paper.

4.2 Authenticated Encryption Schemes

where @ | is byte array concatenation.

We present the two modules that implement multi-instance authenticated encryption for TLS fragments: first LHAE, featuring indexes, ranges, and additional data (AD) to be authenticated with the plaintext; then StAE, implementing stateful encryption on top of LHAE and organizing fragments into streams.

Length-Hiding Authenticated Encryption (LHAE) We define $I^i_{LHAEPlain} \sim I^i_{LHAE}$ security for the plaintext interface $I^i_{LHAEPlain}$ outlined below.

```
type (;id:index,ad:(;id)data,r:range) plain

type (;r:range) rbytes = b:bytes{ fst(r) \leq Length(b) \leq snd(r) }

val plain: id:index{not(Auth(id))} \rightarrow

r:range \rightarrow ad:(;id)data \rightarrow (;r)rbytes \rightarrow (;id,ad,r) plain

val repr: id:index{not(Safe(id))} \rightarrow
```

```
r:range \rightarrow ad:(;id)data \rightarrow (;id,ad,r) \ plain \rightarrow (;r)rbytes
```

Each plaintext is indexed by an instance id, its additional data ad, and its range r. We use the refined type (r) rbytes for concrete representation of plaintexts that fit in range r. The functions plain and repr translate between concrete and abstract plaintexts. As explained in §3, their precondition states that LHAE can use them only on weak ids (e.g. for weak ciphersuites or corrupt keys).

We define the interface I^i_{LHAE} parametrized by $I^i_{LHAEPlain}$; we omit its COERCE and LEAK functions for brevity.

```
type (;id:index) key
val GEN: id:index \rightarrow (;id) key
val ENC: id:index \rightarrow k:(;id) key \rightarrow d:(;id) data \rightarrow r:range \rightarrow
p:(;id,d,r) plain \rightarrow (k':(;id)key \ast c:cipher)
{CipherRange(id,r,c) \land ENCrypted(id,d,p,c)}
val DEC: id:index \rightarrow k:(;id) key \rightarrow d:(;id) data \rightarrow c:cipher \rightarrow
o:(k':(;id) key \ast r:range {CipherRange(id,r,c)} \ast
p:(;id,d,r) plain) option
{Auth(id) \Rightarrow !k',r,p, (o = Some(k',r,p) \Leftrightarrow ENCrypted(id,d,p,c))}
```

The index *id* determines the algorithms to use. Keys for a particular index are created by calling *GEN*; they encapsulate the full encryption state, typically an encryption key, a MAC key, and (when necessary) an IV or stream cipher state.

Encryption *ENC* takes a plaintext, executes the MAC-Encode-Encrypt sequence, and returns a cipher and (potentially) updated key. Decryption *DEC* takes a cipher, decrypts, decodes, and verifies the MAC; if every check succeeds, it returns a plaintext and updated key; otherwise it returns an error. Their logical specification is explained below.

CipherRange(id,r,c) is a predicate asserting that the length of ciphertext c reveals at most that the length of the plaintext is in the range r. The secret length of the plaintext is authenticated, but its range at encryption is not: the range at decryption may be wider (unless id prescribes a stream cipher and all three lengths coincide).

ENCrypted(id,d,p,c) is an abstract predicate specified as the postcondition of encryption, stating that c is an authenticated encryption of p with additional data d. Its appearance also as a postcondition of decryption expresses ciphertext integrity: only correctly-generated ciphertexts successfully decrypt.

Authenticity and confidentiality of plaintexts follow from parametricity for values of the (id,d,r) plain type when the predicates Auth(id) and Safe(id) hold. For instance, when Safe(id) holds, the user (including the adversary) may learn the values of their indexes id, d, r, but cannot call the repr function to read their content, nor call the plain function to forge their content.

Our implementation supports many protocol versions and ciphersuites, but provides security only for *Strong* indexes that use TLS 1.2 with secure ciphersuites, e.g. AES_CBC with fresh IVs. Our formal development mirrors a well known result of Krawczyk [2001, Theorem 2] that states that *IND-CPA* security of encryption and combined *INT-CTXT* security of MAC-then-encrypt afford secure channels. Krawczyk also shows that stream ciphers as used in TLS provide combined *INT-CTXT* security. We use the result of Paterson et al. [2011] to show that the block-cipher-based schemes implemented by our LHAE module are combined *INT-CTXT* secure, despite the unauthenticated padding, for strong block ciphers and MAC algorithms.

Our concrete implementation of LHAE is a sequence of modules $C \triangleq MAC \cdot Encode \cdot ENC \cdot LHAE$. Under the combined *INT-CTXT* assumption, we prove by typing that C is $I^i_{LHAEPlain} \leadsto I^i_{LHAE}$ -secure for *IND-CPA* secure modules ENC and for restricted users (using *LHAE* keys linearly with pairwise-distinct additional data). This is expressed by the following lemma which leads up to our proof for stateful length-hiding authenticated encryption.

We let $LHAE^F$ be the variant of LHAE that filters out ciphertexts that were not logged during encryption (see File LHAE.fs with flag #ideal_F and its typing in Lemma LHAE.f.tc7); and let $LHAE^i$ be the variant that always decrypts using table lookup and fails otherwise (File LHAE

with flag #ideal).

Lemma 3 (Length-hiding AE) Let $I_{LHAEPlain}$ and $I^i_{LHAEPlain}$ be the concrete and ideal plain interfaces for LHAE, respectively. Let I^i_{LHAE} be the ideal LHAE interface. Let $C = MAC \cdot Encode \cdot ENC \cdot LHAE$. If $P \cdot C \cdot A \approx_{\epsilon} P \cdot MAC \cdot Encode \cdot ENC \cdot LHAE^F \cdot A$ for restricted users, MAC is I^i_{MAC} -secure, and ENC is $I^i_{Encode} \leadsto I^i_{ENC}$ -secure, then C is $I^i_{LHAEPlain} \leadsto I^i_{LHAE}$ -secure for restricted users.

In the lemma, the equation $P \cdot C \cdot A \approx_{\epsilon} P \cdot MAC \cdot Encode \cdot ENC \cdot LHAE^F \cdot A$ captures the combined INT-CTXT assumption on LHAE proved by Krawczyk [2001] for stream ciphers and by Paterson et al. [2011] for length-hiding CBC-mode encryption.

Internally, we also decompose MAC into a core MAC' module and individual non-agile modules for each strong MAC algorithm, e.g., MAC_SHA1 and MAC_SHA256 . This allows to prove that MAC is I^i_{MAC} -secure based on classical INT-CMA assumptions on these modules.

PROOF OUTLINE The proof proceeds as follows, each step mostly relying on automated typechecking.

$$P \cdot C \cdot A \stackrel{\triangle}{=} P \cdot MAC \cdot Encode \cdot ENC \cdot LHAE \cdot A \tag{1}$$

$$\approx_{\epsilon} P \cdot MAC \cdot Encode \cdot ENC \cdot LHAE^{F} \cdot A \tag{2}$$

$$\approx P \cdot MAC \cdot Encode \cdot ENC \cdot LHAE^{i} \cdot A \tag{3}$$

$$\approx_{\epsilon} P \cdot MAC \cdot Encode \cdot ENC^{i} \cdot LHAE^{i} \cdot A \tag{4}$$

$$\approx P \cdot MAC \cdot Encode^i \cdot ENC^i \cdot LHAE^i \cdot A \tag{5}$$

$$\approx P \cdot MAC^{i} \cdot Encode^{i} \cdot ENC^{i} \cdot LHAE^{i} \cdot A \tag{6}$$

where P ranges over all p.p.t. modules with $\vdash P \leadsto I_{LHAEPlain}^i$, $\vdash P \leadsto I_{LHAEPlain}$, and A ranges over all p.p.t. modules with $I_{LHAEPlain}$, $I_{LHAE}^i \vdash A$.

Step (1) is by definition. Step (2) applies the joint *INT-CTXT* computational assumption on C; it requires no specific typing, since the keys of *LHAE* are treated abstractly (at safe indexes) in its exported interface. Step (3) relies on the (typed) functional correctness of *ENC* and *Encode*, which implies that logged ciphertexts always decrypt to their original plantext (Lemma *LHAE_F.tc7*). Step (4) applies *IND-CPA* security for *ENC* (see *ENC.fs* with flag # ideal and the ideal interface *ENC.fs7*). It demands that the keys of *ENC* be treated abstractly and that only logged ciphertexts are ever decrypted—this is enforced by typechecking *LHAE* (which does not decrypt anymore at safe indexes) against *ENC.fs7*. Step (5) is by parametricity (Theorem 2) for the types defined by *Encode*, after typechecking that *ENC* · *LHAE* · *A* never accesses their representations at safe indexes. *Encode* is idealized to only encode strings of zeros. Step (6) applies *INT-CMA* security for *MAC* (see *MAC.fs* with flag #ideal and the ideal interface *MAC.fs7*). We obtain that C is $I_{LHAEPlain}^i \sim I_{LHAE}^i$ -secure by showing that the the combined $C^i = MAC^i \cdot Encode^i \cdot ENC^i \cdot LHAE^i$ is such that $I_{LHAEPlain}^i \vdash C^i \sim I_{LHAE}^i$, which follows from the automated typechecking of MAC^i , $Encode^i$, ENC^i , and $LHAE^i$ (lemmas *MAC* .tc7, Encode.tc7, ENC.tc7, and LHAE.tc7).

Stateful Length-hiding Authenticated Encryption (StAE) Programmed and verified on top of LHAE, StAE authenticates the position of each plaintext within a stream of messages. To this end, its ideal plaintext interface $I^i_{StPlain}$ introduces a fourth index: a log that records the sequence of preceding plaintexts and additional data. Hence, in a sequence of stateful plaintexts, the first is indexed by the empty log, the second by a log containing the first plaintext, and so on.

type (;id:index, l:(;id) log, ad:(;id) data, r:range) stplain

We omit its *plain* and *repr* declarations similar to those of I_{LHAE}^{i} . The ideal interface I_{StAE}^{i} for StAE is as follows:

```
 \begin{array}{l} \textbf{val } \textit{GEN} \text{: } \textit{id} \text{:} \textit{index} \rightarrow \\ w\text{:} (; \textit{id}) \textit{ writer } \left\{ Log(w) = [] \right\} * r\text{:} (; \textit{id}) \textit{ reader } \left\{ Log(r) = [] \right\} \\ \textbf{val } \textit{ENC} \text{: } \textit{id} \text{:} \textit{index} \rightarrow \textit{wr} \text{:} (; \textit{id}) \textit{ writer } \rightarrow \textit{d} \text{:} (; \textit{id}) \textit{ data} \rightarrow r\text{:} \textit{range} \rightarrow \\ p\text{:} (; \textit{id}, Log(wr), d, r) \textit{ stplain } \rightarrow c\text{:} \textit{cipher } * \textit{wr'} \text{:} (; \textit{id}) \textit{ writer} \\ \left\{ Log(wr') = (d, p) \text{::} Log(wr) \land ENCrypted(\textit{id}, wr, d, p, c) \\ \land \textit{CipherRange}(\textit{id}, r, c) \right\} \\ \textbf{val } \textit{DEC} \text{: } \textit{id} \text{:} \textit{index} \rightarrow \textit{rd} \text{:} (; \textit{id}) \textit{ reader} \rightarrow \textit{d} \text{:} (; \textit{id}) \textit{ data} \rightarrow c \text{: } \textit{cipher} \rightarrow \\ o\text{:} (r\text{:} \textit{range} \left\{ \textit{CipherRange}(\textit{id}, r, c) \right\} * p\text{:} (; \textit{id}, Log(rd), d, r) \textit{ stplain } * \\ \textit{rd'} \text{:} (; \textit{id}) \textit{ reader} \left\{ Log(rd') = (d, p) \text{::} Log(rd) \right\} \textit{ option} \\ \left\{ \textit{Auth}(\textit{id}) \Rightarrow (!rd', r, p. \ o = Some(rd', r, p) \Leftrightarrow \\ (\exists wr. \ ENCrypted(\textit{id}, wr, d, p, c) \land Log(wr) = Log(rd))) \right\} \end{aligned}
```

It uses the same Safe and Auth predicates as LHAE.

Keys and sequence numbers for StAE are encapsulated into linear writer and reader capabilities that hold the local state of the encryption and (for specification purposes only) the log of messages written or read so far. Encryption adds a log entry into the writer, containing the plaintext and its additional data. If a sequence of plaintexts was encrypted using StAE, then decryption guarantees that the returned plaintexts arrive in the right order (unless not(Auth(id))), since each plaintext must be indexed by the preceding log.

In particular, we define an embedding of StAE plaintexts into LHAE plaintexts.

```
 \begin{array}{l} \textbf{val} \ to LHAEP lain: \ id: index \rightarrow l: (; id) \ log \rightarrow ad: (; id) \ data \rightarrow \\ r: range \rightarrow (; id, l, ad, r) \ stplain \rightarrow (; id, MakeAD (id, Length(l), ad), r) \ plain \\ \textbf{val} \ from LHAEP lain: \ id: index \rightarrow l: (; id) \ log \rightarrow ad: (; id) \ data \rightarrow \\ r: range \rightarrow (; id, MakeAD (id, Length(l), ad), r) \ plain \rightarrow (; id, l, ad, r) \ stplain \\ \end{array}
```

In TLS, the additional data for StAE contains the protocol version and content type; to implement StAE on top of LHAE, makeAD (and its specification function MakeAD) adds an 8-byte prefix representing the sequence number to form the additional data for LHAE. To program StAE using LHAE, we first write an LHAEPlain module that implements I^i_{LHAE Plain using $I^i_{StPlain}$. Then, for instance, StAE.ENC simply adds a sequence number then invokes LHAE.ENC.

```
(* StLHAE *)
let ENC id wr data rg plain =
    let text = toLHAEPlain id wr.log data plain
    let segn = List.length wr.log
    let data' = makeAD id sean data
    let key',cipher = LHAE.ENC id wr.key data' rg text
    let log' = addToLog id wr.log data rg text
    (\{key=key';log=log'\},cipher)
let DEC id rd data cipher =
    let seqn = List.length \ rd.log
    let data' = makeAD id seqn data
    match LHAE.DEC id r.key data' cipher with
    \mid Correct(key',rg,text) \rightarrow
         let plain = fromLHAEPlain id rd.log data rg text
         let log' = addToLog id rd.log data rg text
         Correct(\{key=key'; log = log'\}, rg, plain)
    \mid Error(x,y) \rightarrow Error(x,y)
```

This code casts I_{StPLAIN}^i to $I_{LHAEPlain}^i$, computes the sequence number as the current length of the log, creates a new additional data, calls LHAE.ENC, updates the key and log and returns. Decryption performs these actions in the reverse order, raising an Error if LHAE decryption fails. By typing (Lemma StAE.tc7), we show that our StAE code meets its ideal interface, assuming restricted users (using readers and writers linearly) and given that LHAE meets its ideal interface.

Theorem 4 (Stateful AE) Let $I^i_{LHAEPlain}$ and I^i_{LHAE} be the ideal plain interface and ideal interface of LHAE. Let $I^i_{StPlain}$ and I^i_{StAE} be the ideal plain interface and ideal interface of StAE. Let $C = MAC \cdot Encode \cdot ENC \cdot LHAE$ and $S = LHAEPlain \cdot C \cdot StAE$.

If C is $I^i_{LHAEPlain} \sim I^i_{LHAE}$ -secure for restricted users, then S is $I^i_{StPlain} \sim I^i_{StAE}$ -secure for restricted users

PROOF: The proof is mostly by typing; we still need to check that *StAE* satisfies the usafe restriction of *LHAE* by inspecting its code. The proof proceeds as follows:

$$P \cdot S \cdot A \stackrel{\triangle}{=} P \cdot LHAEPlain \cdot C \cdot StAE \cdot A \tag{7}$$

$$\approx_{\epsilon} P \cdot LHAEPlain \cdot C^{i} \cdot StAE \cdot A \tag{8}$$

where P ranges over all p.p.t. modules with $\vdash P \leadsto I^i_{StPlain}$, $\vdash P \leadsto I_{StPlain}$, and A ranges over p.p.t. modules such that $I_{StPlain}$, $I^i_{StAE} \vdash A$. We conclude that S is $I^i_{StPlain} \leadsto I^i_{StAE}$ -secure by typing the combined $S^i = LHAEPlain \cdot C^i \cdot StAE$ as $I^i_{StPlain} \vdash S^i \leadsto I^i_{StAE}$, which follows from the typing assumption on C^i and the automated typechecking lemmas LHAEPlain.tc7 and StAE.tc7.

4.3 Related Work on Authenticated Encryption

Provable security cast doubt at the security of early authenticated encryptions [An and Bellare, 2001, Bellare and Namprempre, 2008] and proposed provably-secure modes [Rogaway et al., 2003, McGrew and Viega, 2004, Kohno et al., 2004, Bellare et al., 2004b]. Others looked specifically at the authenticated encryption techniques used by SSH [Bellare et al., 2004a, 2002], or IPSEC [Degabriele and Paterson, 2010]. Krawczyk [2001], Paterson et al. [2011] look at the MAC then encode and encrypt (MEE) authenticated encryption mode used by TLS. The latter [Paterson et al., 2011] considers the case of length-hiding encryption. Like Jager et al. [2012] we build on the work of Paterson et al. [2011] but, in addition, we establish the security of the stateful encryption of TLS based on length-hiding AEAD. Besides, our result applies to an implementation, not just a model.

Authenticated encryption has been studied in the context of simulation-based security [Küsters and Tuengerthal, 2009]. Küsters and Tuengerthal [2011b] provide a large cryptographic library amenable to the verification of realistic protocols. Maurer and Tackmann [2010] look at MEE in the model of constructive cryptography.

Paterson et al. [2011] provide the cryptographic result closest to the TLS record protocol; in particular they also explicitly address the relative lengths, alignments, and encoding of the plaintexts and MACs. They report an attack when using short MACs, which we independently discovered as part of this project. They give a concrete bound on MAC, Encode, then Encrypt (MEE) using CBC. On the other hand, their model does not consider the integration of LHAE within TLS.

Hence, we obtain security for TLS Record streams, under the cryptographic assumptions discussed for LHAE.

5 The Handshake Protocol

This section discusses the 'control' part of our TLS API for managing sessions and connections. Our implementation delegates these tasks to a component that entirely hides the Handshake protocol from the rest of our code. We verify it against a typed interface I^i_{HS} that specifies key-establishment, and we independently verify the rest of TLS for *any* key-establishment functionality that implements I^i_{HS} . We discuss the main features of the Handshake, but we refer to

the online materials for its 750-line F7 specification and the details of the underlying cryptographic assumptions in its auxiliary modules (see the typed interfaces *Sig.fs7*, *RSA.fs7*, *DH.fs7*, *CRE.fs7*, *PRF.fs7* and their implementations with flag #ideal).

Ciphersuites The Handshake protocol depends on both the TLS version and the prefix of the ciphersuite (before WITH). It has two main mechanisms for establishing a shared pre-master secret (PMS): (1) the client samples a fresh value and encrypts it using the server public key; or (2) the client and server exchange Diffie-Hellman exponentials g^x , g^y and use their private exponents x and y to compute the value g^{xy} . The Diffie-Hellman exponentials can be either static, meaning that for authenticated ciphersuites they have to be included in certificates, or ephemeral, meaning that they need to be signed with certified keys.

Data Structures We give below the public datatypes of the API that expose information about sessions and epochs to the application. (These types are defined in *TLSInfo.fs.*) Our main integrity goal for the handshake is that clients and servers agree on their content.

```
type SessionInfo = \{
                                                       type Role = Client | Server
  init_crand: random;
                                                       type ConnectionInfo = {
  init_srand: random
                                                          role: Role; id_rand: random;
  version: version;
                                                          id_in: epoch;
                                                         id_out: epoch}
  cipherSuite: cipherSuite;
  compression: compression;
                                                       type epoch =
  pms_data: bytes;
                                                           Init of Role
                                                          | Next of random * random
  clientID: cert list;
  serverID: cert list;
                                                                 * SessionInfo
  sessionID: sessionID}
                                                                 * epoch
```

SessionInfo records information for a given session: the initial client and server random values (used in the full handshake that generated the session); the protocol version, ciphersuite, and compression algorithm; the exchanged data for the PMS; the certificates used for authenticating each role, if any; and the session identifier (used for resumption). ConnectionInfo holds the current epochs, for reading and writing, the local role, and the local random value, to guarantee that ConnectionInfos are pairwise distinct. (The role field can be computed as a function from the writing epoch, and is duplicated in ConnectionInfo for ease of access.) Each epoch is unidirectional and initially records just the role of the writer (Client or Server); for each complete handshake, it also records the SessionInfo and client and server randoms used for key derivation.

5.1 The Handshake Interface

The handshake interface is divided into three parts: the long-term key interface and the control interface for modeling the creation of honest and corrupted keys and initiating and controlling runs of the handshake respectively are both outlined in Fig. 5; the network interface for driving the progress of the handshake and for receiving keys and notifications is outlined in Fig. 6.

Long-term Key Interface The handshake makes use of long-term keys, which may be either honestly generated and used, or compromised. The certification of long-term keys is outside the TLS standard, but is crucial for modeling its security. For this reason, we implement basic certificate management in the *Cert* module, but we leave the interpretation of certificates to the TLS application. From the protocol viewpoint, we only require a function (*certkey*) to extract public keys from exchanged certificate chains, and a predicate (*Honest*) to specify which of the long-term keys used by TLS are honest.

Control Interface We now outline the handshake interface. There is one instance of the Handshake protocol at each TCP connection, each able to perform a sequence of handshakes for that connection. At each end of the connection, the local state has an abstract type (;ci)state indexed by the current connectionInfo ci. We require that connection states be treated linearly: each call to the interface takes the current state and returns the next state.

```
(* Long-term key Interface *)
predicate val Honest: pk \rightarrow bool
val create: template \rightarrow (pk:pk {Honest(pk)}) option
val coerce: template \rightarrow bytes \rightarrow pk \ option
function val CertKey: certs \rightarrow pk option
val certkey: c:certs \rightarrow o:pk option \{o = CertKey(c)\}
(* Control Interface *)
predicate Authorize of Role * SessionInfo
type ConnectionInfo = CI
private type (;ci:CI) state
function val Config: ci:CI * s:(;ci)state \rightarrow config
val init: rl:Role \rightarrow c:config \rightarrow (ci:CI * s:(;ci)state) \{ Config(ci,s) = c ... \}
val resume: nextSID:sessionID \rightarrow c:config \rightarrow (ci:CI * s:(;ci)state){ Config(ci,s) = c ...}
val rehandshake: ci:CI \rightarrow s:(;ci)state \rightarrow c:config \rightarrow (b:bool * s':(;ci)state)\{...\}
val rekey: ci:CI \rightarrow s:(;ci)state \rightarrow c:config \rightarrow b:bool * s':(;ci)state {...}
val request: ci:CI \rightarrow s:(;ci)state \rightarrow c:config \rightarrow b:bool * s':(;ci)state{...}
val authorize: r:Role \rightarrow si:SessionInfo \rightarrow unit \{Authorize(r,si)\}
```

Figure 5: Ideal Handshake interface (Key and Control interface excerpt).

The interface first provides functions to create new instances of the protocol, as client or server, possibly resuming existing sessions, and to initiate re-handshakes on established connections:

- *init* creates a client instance (with a fresh session) or a server instance (possibly resuming an existing session, at the client's initiative);²
- *resume* creates a client instance from some existing session. For all of these functions, an event *Config(ci,c)* records the configuration chosen by the user.
- With request the server asks the client to start a renegotiation;
- rehandshake or rekey let the client start a renegotiation, using a full or abbreviated handshake (with the same ciphersuite).

Network Interface Once configured and started, the handshake progresses by sending and receiving fragments of content types Handshake and CCS. Calls to *next_fragment* may yield an outgoing fragment to be sent using the current record, if any; conversely, calls to *recv_fragment* and *recv_ccs* process incoming fragments. In response to these calls, the handshake updates its internal state and notifies progress gradually, first by delivering the new index and cryptographic materials, independently for each direction (using event *SentCCS(id)* for each epoch) then, after both (1) accepting the correct Finished message from its peer and (2) sending its own Finished message, by confirming that the handshake is complete (using predicate *Complete(ci,cfg)* for the full *ConnectionInfo*) and thus that the new keys can be used to send and receive application data. In TLS, whether (1) or (2) above happens first depends both on the role and whether we are resuming a prior session or not. (To support accelerated handshakes, one may even decide to start sending data immediately after (2), and before key confirmation; This is the gist of the false start extension proposedLangley and Moeller [2010].)

The *Complete* predicate in the postcondition of connection establishment states that the incoming and outgoing epochs in the new *ConnectionInfo* are synchronized, and relates their common *SessionInfo* (written *si* for *SI(ci.id_out)* below) to the local and remote configurations.

²This corresponds to *accept* and *connect* in the main TLS API in Fig. 13 in §6.

```
predicate val Complete: CI * config \rightarrow bool
predicate EvSentFinishedFirst of CI * bool
predicate val SentCCS: epoch \rightarrow bool
type (;ci:CI, hs:(;ci) state) outgoing =
   OutIdle of s':(;ci)state
   OutSome of (rg:range * f:(;ci.id_out,rg)Fragment.fragment * s':(;ci)state)
  | OutCCS of (rg:range * f:(;ci.id_out,rg)Fragment.fragment *
                  ci':CI*cs:(;ci'.id\_out)StatefulLHAE.state*s':(;ci')state) { ci.write = Pred(ci'.write) \land
                        ci.read = ci'.read ...
  OutFinished of (rg:range * f:(;ci.id_out,rg)Fragment.fragment * s':(;ci)state) {EvSentFinishedFirst(ci,
        true)}
   OutComplete of (rg:range * f:(;ci.id_out,rg)Fragment.fragment * s':(;ci)state) {Complete(ci,Config(ci
        ,hs))
val next\_fragment: ci:CI \rightarrow s:(;ci)state \rightarrow (;ci,s)outgoing
type (;ci:CI,c:config)incoming =
   InAck of (;ci,c)nextState
   InVersionAgreed of (;ci,c)nextState * ProtocolVersion
   InQuery of Cert.certchain * advice:bool * (;ci)state
   InFinished of (;ci)state {EvSentFinishedFirst(ci,false)}
   InComplete of (;ci)state {Complete(ci,c)}
   InError of alertDescription * string * (;ci)state
val recv\_fragment: ci:CI \rightarrow s:(;ci)state \rightarrow rg:range \rightarrow (;ci.id\_in,rg)Fragment.fragment \rightarrow (;ci,Config(ci,s))
     )incoming
type (;ci:CI,c:config)incomingCCS =
   InCCSAck of ci':CI*(;ci'.id\_in)StatefulLHAE.state*(;ci')state {ci.write=ci'.write \land ci.read=Pred
        (ci'.read)}
   InCCSError of alertDescription * string * (;ci,c)nextState
val recv\_ccs: ci:CI \rightarrow s:(;ci)state \rightarrow rg:range \rightarrow (;ci.id\_in,rg)Fragment.fragment \rightarrow (;ci,Config(ci,s))
     incomingCCS
```

Figure 6: Ideal Handshake interface (Network interface excerpt).

Provided that (1) both the ciphersuite and all its algorithms in si are strong (predicate StrongHS(si)), explained shortly); and (2) the long-term keys recorded in si are honest (predicate Honest), then we have that (a) the negotiated content of the session si is compatible with the two initial configurations; (b) the peer sent a CCS with a matching epoch (event $SentCCS(ci.id_in)$); and (c) the handshake was actually secure (predicate SafeHS(si)), thereby enabling secure transport.

By definition, for connections with an anonymous client, the server obtains no such guarantees, but the connection may still provide server authentication, and then be used to run application-level client authentication—see §6.4.

Modularity with Finished Messages (Discussion) Most modern security definitions for key establishment require that the resulting key be indistinguishable from a fresh random key. In contrast, TLS uses the new epoch before Handshake completion, to encrypt and decrypt the Finished messages, and thus does not meet this requirement. To address this issue, Datta et al. [2006] introduce a weaker notion of *key usability* for a given cryptographic task. The main drawback of key usability is that it breaks modularity and must be re-established for each task. Interestingly, our type discipline already restricts the usage of keys, so we entirely avoid the Finished message controversy, and achieve both modularity *and* TLS compliance. We guarantee indistinguishability from fresh keys only as the Handshake passes the keys to the Record layer. These keys can be used at once to process the Finished messages, and later (after completion) to secure application data.

5.2 Handshake Security and Modular Verification

We define security for the ideal handshake interface I^i_{HS} , outlined in Fig. 5, and parameterized by I^i_{StAE} , the ideal interface for StAE in $\S 4$ that defines the type of keys established by the handshake. As in $\S 4$, we demand that the users of the handshake interface use its state linearly; this is easily checked by inspection of the code of Dispatch.fs.

Definition 10 A module HS is a secure handshake when it is $I_{StAE}^i \sim I_{HS}^i$ -secure for restricted users.

The *StAE* keys have abstract types, so the module *HS* in the definition can obtain them only by calling *GEN* and *COERCE*, and it can turn bytes into key materials using the latter only for epochs *id* such that *not*(*Auth*(*id*)), the pre-condition of *COERCE*. Thus, Definition 10 entails that, whenever *Auth* (and a fortiori *Safe*) holds, a secure handshake establishes ideal, fresh random key materials (as created by *GEN*).

More precisely, I_{HS}^i uses a predicate SafeHS on SessionInfo to indicate the secure runs of the handshake, such that Auth(id) implies SafeHS(SI(id)). To type the handshake, we let

$$SafeHS(si) \stackrel{\triangle}{=} StrongHS(si) \land HonestPMS(si)$$

where *HonestPMS*(*si*) means that the pre master secret was securely generated between compliant endpoints using honest long-term keys, and where *StrongHS*(*si*) collects our cryptographic assumptions on the algorithms selected by the protocol version and ciphersuite indicated in the SessionInfo *si*. For the handshake, these algorithms are provided by the modules *Sig* implementing all signatures used by TLS, *RSA* and *DH* implementing the two sub-protocols for exchanging the PMS, *CRE* a computational randomness extractor for deriving master secrets, and *PRF* implementing pseudo-random functions for deriving keys and authenticating finish messages.

We obtain the security of the pre-master secret exchange by making strong cryptographic assumptions (RSA-PMS) and (DH-PMS) on the combined modules $CRE \cdot RSA$ and $CRE \cdot DE$. These assumptions are similar to the tagged tey-encapsulation security of Jonsson and B. S. Kaliski [2002] and the PRF-ODH assumption of Jager et al. [2012] respectively (see §5.3 for details). Thus we define

```
StrongHS(si) \stackrel{\triangle}{=} StrongSig(si) \land StrongCRE(si) \land StrongPRF(si) \land (StrongRSAPMS(si) \lor StrongDHPMS(si))
```

For example, if the ciphersuite of *si* matches TLS_DHE_DSS_WITH_*, *StrongHS(si)* holds if the signature scheme *DSS* is *INT-CMA* secure [Goldwasser et al., 1988], *CRE* and *DH* are jointly *DH-PMS* secure, *CRE* is a computationally strong randomness extractor [Fouque et al., 2008], and *PRF* is a pseudo-random function, and similarly for RSA-based ciphersuites. The theorem below states the security of our handshake implementation relative to the strength of the algorithms it uses.

Theorem 5 (Handshake) If *Nonce* is I^i_{Nonce} -secure, Sig is I^i_{Sig} -secure, CRE is $I^i_{PRF} \sim I^i_{CRE}$ -secure, PRF is $I^i_{SIAE} \sim I^i_{PRF}$ -secure, and we have

```
(RSA-PMS) RSAKey \cdot CRE \cdot RSA \approx_{\epsilon} RSAKey \cdot CRE \cdot RSA^{i},
(DH-PMS) DHGroup \cdot CRE \cdot DH \approx_{\epsilon} DHGroup \cdot CRE \cdot DH^{i},
```

then $HS \triangleq Nonce \cdot Sig \cdot RSAKey \cdot Cert \cdot PRF \cdot DHGroup \cdot CRE \cdot RSA \cdot DH \cdot TLSExt \cdot Handshake$ is $I^i_{SIAE} \leadsto I^i_{HS}$ secure.

Intuitively, the theorem states that HS is secure provided its cryptographic building blocks are INT-CMA, CRE, PRF, RSA-PMS, and DH-PMS secure for all strong handshake ciphersuites.

Proof outline To be able to complete the proof of Theorem 5 by typing, we replace each concrete implementations of the underlying cryptographic modules by their typed, ideal counterparts. The order of idealizations in our proof corresponds to the sequence of games in ordinary security proofs. For example, consider the ciphersuites TLS_DHE_DSS_WITH_* analyzed by Jager et al. [2012]. Compare the numbers in the modular structure of handshake in Fig.1 with the sequence of games in the proof of their Theorem 1. Each game corresponds to the idealization of one module in our architecture. Game 1 corresponds to idealizing Nonce to avoid collisions; (Games 2 and 4 capture losses in the reduction due to the lack of multi-instance secure cryptographic primitives.) Game 3 to idealizing Sig to guarantee that the attacker cannot replace ephemeral Diffie-Hellman exponentials¹; Game 5 to idealizing DH to seed CRE with randomness unknown to the attacker and to idealizing CRE to output truly random master secrets; Game 6 and Game 7 correspond to idealizing PRF to generate both random keys and ideal authentication of all handshake messages. Note that PRF can be a standard pseudo-random function, whereas module CRE needs to be a computational randomness extractor [Fouque et al., 2008] as it is seeded with an exponential. The proof of Jager et al. [2012] only considers a particular ciphersuite in isolation and only for the initial handshake; the proof for our implementation requires more work to handle full and abbreviated handshakes and re-handshakes with different key exchange methods, and thus heavily relies on automation, e.g., because of the potential for cross-protocol attacks [Mavrogiannopoulos et al., 2012].

Let S abbreviate our implementation of StAE from \S 4 and let A ranges over all p.p.t. adversaries that meet the interface of StAE and HS. Following the game sequence above, we have the following equations, where each step is justified by a cryptographic assumption (or a reordering of independent modules) and typechecking.

```
S \cdot Nonce \cdot Sig \cdot RSAKey \cdot Cert \cdot PRF \cdot DHGroup \cdot CRE \cdot RSA \cdot DH \cdot TLSExt \cdot Handshake \cdot A
                                                                                                                                                                                 (9)
\approx_{\epsilon} S \cdot Nonce^{i} \cdot Sig \cdot RSAKey \cdot Cert \cdot PRF \cdot DHGroup \cdot CRE \cdot RSA \cdot DH \cdot TLSExt \cdot Handshake \cdot A
                                                                                                                                                                               (10)
\approx_{\epsilon} S \cdot Nonce^{i} \cdot Sig^{i} \cdot RSAKey \cdot Cert \cdot PRF \cdot DHGroup \cdot CRE \cdot RSA \cdot DH \cdot TLSExt \cdot Handshake \cdot A
                                                                                                                                                                               (11)
 \approx S \cdot Nonce^{i} \cdot Sig^{i} \cdot PRF \cdot DHGroup \cdot RSAKey \cdot CRE \cdot RSA \cdot DH \cdot Cert \cdot TLSExt \cdot Handshake \cdot A
                                                                                                                                                                               (12)
\approx_{\epsilon} S \cdot Nonce^{i} \cdot Sig^{i} \cdot PRF \cdot DHGroup \cdot RSAKey \cdot CRE \cdot RSA^{i} \cdot DH \cdot Cert \cdot TLSExt \cdot Handshake \cdot A
                                                                                                                                                                               (13)
 \approx S \cdot Nonce^{i} \cdot Sig^{i} \cdot PRF \cdot RSAKey \cdot Cert \cdot DHGroup \cdot CRE \cdot DH \cdot RSA^{i} \cdot TLSExt \cdot Handshake \cdot A
                                                                                                                                                                               (14)
\approx_{\epsilon} S \cdot Nonce^{i} \cdot Sig^{i} \cdot PRF \cdot RSAKey \cdot Cert \cdot DHGroup \cdot CRE \cdot DH^{i} \cdot RSA^{i} \cdot TLSExt \cdot Handshake \cdot A
                                                                                                                                                                               (15)
\approx_{\epsilon} S \cdot Nonce^{i} \cdot Sig^{i} \cdot PRF \cdot RSAKey \cdot Cert \cdot DHGroup \cdot CRE^{i} \cdot DH^{i} \cdot RSA^{i} \cdot TLSExt \cdot Handshake \cdot A
                                                                                                                                                                               (16)
\approx_{\epsilon} S \cdot Nonce^{i} \cdot Sig^{i} \cdot PRF^{i} \cdot RSAKey \cdot Cert \cdot DHGroup \cdot CRE^{i} \cdot DH^{i} \cdot RSA^{i} \cdot TLSExt \cdot Handshake \cdot A
                                                                                                                                                                               (17)
```

After idealization, we apply typing Lemmas to verify by typing that the idealized handshake meets I_{HS}^i . The Handshake module itself, the largest and most complex in our codebase, implements the handshake internal state machine, but does not implement cryptography. It is verified by typing using the ideal interfaces of the cryptographic modules (Lemma Handshake.tc7). For this task, we carefully specify the content of the message log eventually verified in the Finished messages, and we rely on the safe renegotiation extension to provide authentication of the whole chain of epochs extended by each successive handshake on the connection.

5.3 Key distribution for TLS master secrets

Next, we investigate the RSA-PMS and DH-PMS assumptions in more detail. Consider the key distribution mechanisms invoked by the TLS handshake for establishing TLS master secrets. As part of the key distribution, the master secret is generated by a computational randomness extractor (implemented in our *CRE* module) from pre-master secrets that are either communicated using RSA encryption or established by a Diffie-Hellman protocol. The corresponding modules

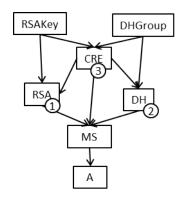


Figure 7: Pre- and mastersecret generation

are *RSAKey*, *RSA* for RSA and *DHGroup*, *DH* for Ephemeral Diffie Hellman. For simplicity, we do not currently support static Diffie Hellman ciphersuites, which are not used much in practice.

The master-secret distribution component of the handshake composes these modules together with the *CRE* module. In this section we refer to this subfunctionality of *Handshake* as the master secret module *MS*. The cryptographic context *A* (often called environment in simulation-based security) of *MS* consists of the remaining handshake, the rest of TLS and, as usual, potential applications and their adversaries. This module composition is of the form

$$RSAKey \cdot DHGroup \cdot CRE \cdot RSA \cdot DH \cdot MS \cdot A$$

with the dependency graph depicted in Fig. 7.

The module MS relies on the following declarations exported by the interface of RSAKey \cdot DHGroup \cdot CRE \cdot RSA \cdot DH:

```
(*CRE*)
open DHGroup
open TLSInfo
type rsapms
type dhpms
val genRSA: pk:RSAKeys.pk \rightarrow pv:ProtocolVersion \rightarrow (;pk,pv) rsapms
val coerceRSA: pk:RSAKeys.pk \rightarrow pv:ProtocolVersion \rightarrow bytes \rightarrow (;pk,pv)rsapms
val genDH: p:p \rightarrow g:(p)g \rightarrow gx:(p)elt \rightarrow gy:(p)elt \rightarrow (p,g,gx,gy) dhpms
val extractRSA: SessionInfo \rightarrow ProtocolVersion \rightarrow rsapms \rightarrow masterSecret
val extractDH: SessionInfo \rightarrow dhpms \rightarrow masterSecret
(*RSA*)
val encrypt: RSAKeys.pk \rightarrow ProtocolVersion \rightarrow CRE.rsapms \rightarrow bytes
val decrypt: RSAKeys.sk \rightarrow ProtocolVersion \rightarrow bool \rightarrow bytes \rightarrow CRE.rsapms
(* DH*)
type pp = p*g
type spp = pp:pp \{ StrongPP(pp) \}
type (;p:p,g:g,gx:elt) secret
val genPP: unit \rightarrow spp
val defaultPP : unit \rightarrow spp
val genKey: pp \rightarrow elt * secret
val exp: p:p \rightarrow g:(p) g \rightarrow gx:(p) elt \rightarrow gy:(p) elt \rightarrow x:(p,g,gx) secret \rightarrow (p,g,gx,gy) CRE.dhpms
```

The types *RSAKey.sk*, *DHE.rsapms*, *DHE.dhpms*, and *DH.*secret are abstract. The type *RSAKeys.pk* is bytes, but if *not(Honest(pk))*, then *encrypt* and *decrypt* operate only on corrupted *rsapms*. Similarly, the type *pp* is public, but if *not(StrongPP(pp))*, *genKey* and *genDH* produce

```
let sk, pk = RSAKeys.keyGen()
let genRSA\_encrypt\_extract si pv =
                                             let decrypt_extract si pv c=
  let CrSr = si.init_crand, si.init_srand
                                               let CrSr = si.init_crand, si.init_srand
  if mem CrSr !log_CrSr_enc then None
                                               if mem CrSr !log_CrSr_dec then None
    log\_CrSr\_enc := CrSr :: !log\_CrSr\_enc
                                                 log\_CrSr\_dec := (Cr,Sr) :: !log\_CrSr\_dec
    let pms = CRE.genRSA pk pv
                                                 let pms = decrypt sk pv true c
    #if ideal
                                                 #if ideal
    let fake = CRE.genRSA pk pv
                                                 let pms =
    log := (fake,pms)::!log
                                                     match assoc el !log with
    let c = encrypt pk pv fake
                                                      Some(ideal\_pms) \rightarrow ideal\_pms
    #else
                                                     | None \rightarrow pms
    let c = encrypt pk pv pms
                                                 #endif
    #endif
                                                 Some (extractRSA si pv pms)
    let ms=extractRSA si pv pms
    Some (c,ms)
```

Figure 8: The code for $RSAGame_0$ and $RSAGame_1$; the latter is obtained by setting the *ideal* flag. The interface $I_{RSAGame}$ grants the adversary access to the value pk as well as the two oracle functions $genRSA_encrypt_extract$ and $decrypt_extract$.

corrupted secret and *dhpms* values. The *SessionInfo* values passed to *extractRSA* and *extractDH* are public, but required to contain unique client and server randoms for each pre-master secret.

We do not describe the MS implementation in detail, but instead consider a large class of possible MS implementations that respect these constraints. The ultimate security property of master key distribution is the establishment of master secrets that are indistinguishable from random values, even given the adversaries possibility to query all functions in the interface subject to the parametricity and uniqueness constraints described above. As an intermediate security goal, i.e., as a proof step, we show that rsapms and dhpms are treated abstractly by an idealized version of these modules.

The RSA-PMS assumption For RSA key transport to provide security directly requires chosen ciphertext attack secure encryption or key encapsulation. This is however wishful thinking, as $PKCS\#1\ v1.5$ simply is not secure against chosen ciphertext attacks. Instead, we rely on a joint cryptographic assumption about the combined modules $RSA \cdot CRE$ stating that our real RSA module which implements the Bleichenbacher countermeasures can be replaced with an ideal RSA module that encrypts a fake rsapms and recovers the real rsapms during decryption by idealized table lookup. Please consult our source code for this idealized version. To state the assumption more concisely, we define this assumption without typing requirement using a cryptographic game. The RSA-PMS game implies the above idealization up to a loss in the reduction incurred because it considers only a single honest RSA public key, i.e., for p.p.t. A and p.p.t. A', it holds that

```
\forall A. \ RSAKey \cdot CRE \cdot RSA \cdot A \forall A'. \ RSAKey \cdot CRE \cdot RSA \cdot RSAGame_0 \cdot A' \approx_{\epsilon} RSAKey \cdot CRE \cdot RSA^i \cdot A iff \approx_{\epsilon} RSAKey \cdot CRE \cdot RSA \cdot RSAGame_1 \cdot A'.
```

We say that the RSA-PMS assumption holds if $RSAKey \cdot CRE \cdot RSA$ is $(RSAGame_0, RSAGame_1)$ -secure. We give the code for $RSAGame_0$ and $RSAGame_1$ in Fig. 5.3.

Crucially, *decrypt* returns a random *pms* in case of decryption error to prevent the Bleichenbacher [1998] attack. The adversary's goal is to guess the side b of the game he is intaracting with. When b = 0, we have a single key version of the concrete TLS modules. When b = 1, the ciphertext is independent of the honestly generated PMSs.

Following Jonsson and B. S. Kaliski [2002] we can reduce *RSA-PMS* to the *one-wayness* of *PKCS*#1 v1.5 under existence of a *plaintext checking oracle* [Okamoto and Pointcheval, 2001].

This, however, requires the random oracle model. More precisely, extractRSA needs to be modeled as a random oracle, and $I_{RSAGame}$ is extended with such an oracle to idealize master secret extraction. The one-wayness of $PKCS\#1 \ v1.5$ under existence of a plaintext checking oracle can in turn be further related to the one-wayness of RSA given a partial RSA decision oracle [Jonsson and B. S. Kaliski, 2002]. Next, we outline this reduction proof in our setting.

One-wayness states that for x = random 46, sk, pk = keyGen(), and c = encrypt PKCS1v15 pk pv@x an adversary given pk, c, and access to **let** pco plain cipher = (decrypt sk cipher = plain) cannot efficiently output x (with high enough probability in short enough time). The specific form of the challenge plaintext, pv@x, models a TLS detail, namely that the minimum supported TLS version is appended in front of the pms value.

PROVING THE RSA-PMS ASSUMPTION FOR TLS Given a successful RSAGame attacker A, we build a PKCS#1 v1.5 one-wayness attacker B. The reduction B uses an auxiliary list L that is originally empty and will store failed or delayed decryption attempts. B is given a value c for pv for which it should find the plaintext pms. When A queries $genRSA_encrypt_extract$ si pv, B picks a random value ms and returns (c,ms).

We first describe how B simulates calls to *extractRSA* which, as this proof is in the random oracle model, are translated into calls to the random oracle H.

B answers a decrypt_extract si pv c query by first sending pms, c to pco for every pms string such that $(pv,pms,Cr,Sr)\mapsto ms$ is in H. If pco returns **true** for some pms then B returns the corresponding ms. If the pco oracle returns **false**, it generates a random value ms and adds $(pv, c, Cr, Sr)\mapsto ms$ in L. It sends ms as the response to the query.

Correct simulation. We check that all oracle functions provided to *A* return the expected distributions:

- The simulation of genRSA_encrypt_extract si pv returns a PKCS#1 v1.5 ciphertext encrypting a random pms and a random value ms.
- The simulation of *extractRSA si pv pms* returns random values, except when queried on the same values before, or when the value was returned by *decrypt_extract si' pv c* where *si'.init_crand=si.init_crand* and *si'.init_srand=si.init_srand*. In the latter case, the simulation guarantees that *pms* is the decryption of the ciphertext *c* provided to *decrypt_extract*.
- The simulation of decrypt_extract si' pv c returns ms when queried on the challenge ciphertext and challenge si pv such that si'.init_crand=si.init_crand and si'.init_srand=si. init_srand. Otherwise it either returns a value ms such that either (pv, pms, Cr, Sr)→ ms in H where pms is a decryption of c. Or a random value ms which will be returned in calls to extractRSA si pv pms), if pms is a decryption of c and si'.init_crand=si.init_crand and si'.init_srand=si.init_srand.

In the implementation a random ms could also result from a random pms being returned by decrypt on decryption failure. This value is however unpredictable to A and does not allow him to test for any inconsistencies in the simulation. Note that crucially here we rely on the fact that $decrypt_extract$ si pv c can only be queried once per (Cr Sr) pair.

Probability analysis. We now compare the success probability of A to that of B. We assume that A runs in less than t time, makes at most q_D and q_R decrypt_extract and extractRSA queries respectively, and has success probability at least ϵ , i.e. $Adv_A = |Pr[RSAGame_0 \cdot A \downarrow 1] - Pr[RSAGame_1 \cdot A \downarrow 1]| = \epsilon$.

The games differ only on whether the *pms* values in the calls to *encrypt* and *extractRSA* in function *genRSA_encrypt_extract* are the same or different:

```
#if ideal

let fake = CRE.genRSA pk pv

log := (fake,pms)::!log

let c = encrypt pk pv fake

#else

let c = encrypt pk pv pms

#endif

extractRSA si pv pms
```

Stated otherwise, unless A calls extractRSA on values (v, pms, Cr, Sr) which we denote by the event E, he has no way of distinguishing real from ideal and thus

$$|Pr[RSAGame_0 \cdot A \downarrow 1| \neg E] - Pr[RSAGame_1 \cdot A \downarrow 1| \neg E]| = 0$$
.

We split the success probability of A by E, and get $\epsilon \leq 0 \cdot Pr[\neg E] + 1 \cdot Pr[E]$, and so A queries extractRSA for pms within q_R queries at least with probability ϵ . Comparing the running time of A and B we observe that B makes at most $3 \cdot q_R$ queries to pco and does $O(q_R + q_D)$ elementary table lookups. This would contradicts the one-wayness of RSA in presence of a plaintext checking oracle and thus provides evidence against the feasibility of the RSA-PMS adversary A.

This proof relies on random oracles, and would require to switch our whole analysis of TLS into a relativized complexity theoretic world in which random oracles exist. The RSA-PMS assumption however is independent of random oracles. This can be seen by the following proof in the standard model which assumes that future TLS standards will employ proper chosen ciphertext secure encryption schemes. A disconnect from reality very different from random oracles.

PROOF OUTLINE OF RSA-PMS ASSUMING CCA2 ENCRYPTION If we, hypothetically, assume that *encrypt* and *decrypt* use a *chosen ciphertext secure* encryption scheme instead of a malleable one, the proof can be substantially simplified.

As the fist step we idealize encryption, i.e. we encrypt a zero string, and decrypt by table lookup using the ciphertext. Now the ciphertext c returned by $genRSA_encrypt_extract$ does not depend on the bit b anymore. Thus, the only chance A has in distinguishing $RSAGame_0$ from $RSAGame_1$ is by guessing fake which can only happen with probability $q_D/2^{46\cdot8}$.

To get closer to a proof by typing we can define the plain interface of the CCA encryption scheme to be *CRE.rsapms*, which we can then idealize with some probability loss to:

```
val genRSA: pk:RSAKeys.pk \rightarrow pv:ProtocolVersion \rightarrow (;pk,pv) rsapms{Gen(pk,pms)} 

val <math>coerceRSA: pk:RSAKeys.pk \rightarrow pv:ProtocolVersion \rightarrow bytes \rightarrow (;pk,pv)rsapms{ !pms',id'. 

<math>Gen(id',pms') \Rightarrow pms != pms}
```

The postcondition of *coerceRSA* which is used by *decrypt* when successfully decrypting ciphertexts generated by the adversary, guarantees that the adversary is unable to guess *rsapms* values generated by *genRSA*. This in turn guarantees that the lookup in *decrypt_extract* only succeeds for the challenge ciphertext, which makes the real and the ideal version of *RSAGame* perfectly indistinguishable. Note that the loss in the reduction is covered by the idealization of *genRSA* and *coerceRSA* in *CRE*. We do not yet idealize *extractRSA* as this relies on good pre-master secrets and thus relies on the *RSA-PMS* assumption.

The DHE-PMS assumption For Diffie-Hellman, it may seem that pre-master secret security relies simply on the DDH assumption, which states that g^{xy} is indistinguishable from a random g^z . As noted by Jager et al. [2012] this is however not the case. TLS clients output keys for g^{xy}

```
let exp_extract si gx
                                                   #if ideal
let pp = genPP()
                                                   let pms =
let gy, secret = genKey pp
                                                     if honest gx
(* gy: fixed, honest server keys *)
                                                       match assoc (gx,gy) !log with
let private log_gx
(* a log of honest gx *)
                                                            let pms=CRE.sampleDH p g gx gy
let private log
                                                            log := ((gx,gy),pms)::!log;pms
(* a log of honest (gx,gy) \rightarrow honest PMS*)
                                                        | Some pms \rightarrow pms
let genKev() =
                                                        exp p g gx gy secret (* concrete *)
                                                   #else
  let gx_{,=} = genKey pp
  log\_gx := gx :: !log\_gx
                                                   let pms = exp \ p \ g \ gx \ gy secret
                                                   #endif
                                                   extractDH si pms
                                                (* we only return the resulting ms *)
```

Figure 9: The code for $DHGame_0$ and $DHGame_1$; the latter is obtained by setting the *ideal* compile flag. The interface I_{DHGame} gives the adversary access to pp, gy, genKey and $exp_extract$.

while the attacker is still able to impersonate the client to query the server on a $g^{x'}$ of his choice, for which the server will then compute $g^{x'y}$. Given such a DH oracle the DDH assumption simply does not hold anymore. We can only restore security by considering the larger key exchange protocol in which the attacker can only learns *extractDH* si g^{xy} and *extractDH* si $g^{x'y}$.

Our joint cryptographic assumption about the combined modules $DH \cdot CRE$ states that the real DH module can be replaced with an ideal DH module that for pairs of honest gx and gy values replaces g^{xy} by g^z . Please consult our source code for this idealized version.

To state the assumption concisely, we define it without typing requirements using a cryptographic game. The RSA-PMS game implies the above idealization up to a loss in the reduction incurred because it only considers a single honest server DH value gy, i.e., for p.p.t. A and p.p.t. A', it holds that

```
\forall A. \ DHGroup \cdot CRE \cdot DH \cdot A \forall A'. \ DHGroup \cdot CRE \cdot DH \cdot DHEGame_0 \cdot A' \approx_{\epsilon} \ DHGroup \cdot CRE \cdot DH^i \cdot A iff \approx_{\epsilon} \ DHGroup \cdot CRE \cdot DH \cdot DHEGame_1 \cdot A'
```

The *DH-PMS* assumption holds if $DHGroup \cdot CRE \cdot DH$ is $(DHEGame_0, DHEGame_1)$ -secure. The code for module $DHGame_1$ is depicted in Fig. 9.

The adversary's goal is to guess the side b. When b=0, we have a single server gy version of the concrete TLS modules. When b=1, then gx and gy are independent of the honestly generated PMSs. This game does not model all constraints on Cr and Sr enforced by TLS and thus pessimistically gives the adversary more power than he has. This facilitates composition and may afford some extra protection in case nonces are abused, as discussed by Rogaway and Shrimpton [2006] for authenticated encryption, but requires a stronger assumption.

To allow comparison with Jager et al. [2012] we also consider a more restricted game *DHGame'* shown in Fig. 10, which is sufficient for our analysis if, like them, we consider only ciphersuites with client authentication. In this case we can declare all epochs with anonymous ciphersuites to be unsafe.

Under the restriction that *genKey_si* is called only once and is called before *exp_extract*, we show that our game-based assumption is equivalent to the *PRF-ODH* assumption of Jager et al. [2012] conditioned on *extractDH* being a good computational randomness extractor. In our formalism, *PRF-ODH* is defined by the game in Fig. 11

The function wrap m' converts the representation of (Cr,Sr) in the PRF-ODH assumption into its corresponding SessionInfo. This allows reuse of our TLS code in the defini-

```
let exp_extract si gx
                                                    let CrSr = si.init_crand, si.init_srand
let pp = genPP()
                                                    let pms =
let private gy, secret = genKey pp
                                                       match assoc gx !log_gx with
(* gy: fixed, honest server keys *)
                                                       | Some(CrSr') when CrSr=CrSr' \rightarrow
                                                              #if ideal
let private log_gx
                                                              let pms =
(* a log of honest gx \rightarrow Cr, Sr *)
                                                                match assoc (gx,gy) !log with
let private log
(* a log of honest (gx,gy) \rightarrow honest PMS *)
                                                                     let pms=CRE.sampleDH p g gx gy
                                                                     log := ((gx,gy),pms)::!log;pms
let genKey_si si =
                                                                | Some pms \rightarrow pms
  let CrSr = si.init_crand, si.init_srand
                                                              #else
  let gx_{,=} = genKey pp
                                                              let pms = exp p g gx gy secret
                                                              #endif
  log_gx := (gx, CrSr) :: !log_gx
                                                              Some (extractDH si pms)
  gx, gy
(* gx, gy is released after fixing (Cr,Sr) *)
                                                       |Some(\_) \rightarrow None
                                                       | None \rightarrow Some (extractDH si (exp p g gx gy secret))
                                                  (* we only return the resulting ms *)
```

Figure 10: The code for $DHGame'_0$ and $DHGame'_1$; the latter is obtained by setting the *ideal* compile flag. The interface $I_{DHGame'}$ gives the adversary access to pp, $genKey_si$ and $exp_extract$.

```
let pp = genPP()
let private log_{-}gx = ref[]
let challenge m =
                                       let queryDHO gx' m' =
  let gx_{,-}= genKey pp
                                         if List.mem gx' log_gx
  let gy, secret = genKey pp
                                         then failwith "gx'=gx"
  (* gx: fixed, honest server keys *)
                                         else
  #if ideal
                                           let pms = exp p g gx' gy secret
  let ms=sampleMS (wrap m)
                                           extractDH (wrap m') pms
                                       (* we only return the resulting ms *)
  let pms = exp p g gx gy secret
  let ms = extractDH (wrap m) pms
  #endif
  gx,gy,ms
(* we only return the resulting ms *)
```

Figure 11: The code for $PRF-ODH'_0$ and $PRF-ODH'_1$; the latter is obtained by setting the *ideal* compile flag. The interface $I_{PRF-ODH}$ gives the adversary access to pp, *challenge* and *queryDHO*.

tion. The proof uses the fact that, if extractDH is a good computational randomness extractor, then extractDH si (CRE.sampleDH p g gx gy) is indistinguishable from the uniformly distributed master secret produced by sampleMS si.

PROOF OUTLINE OF PRF-ODH ASSUMING ($DHGame'_0$, $DHGame'_1$)-SECURITY AND CRE. A successful adversary A against PRF-ODH can be used to build an algorithm B_1 that wins the DHGame' game or an algorithm B_2 that wins the CRE game.

- Game 1. The same as the $PRF-ODH_0$ game.
- Game 2. The same as Game 1 except that instead of returning ms = extractDH (wrap m) g^{xy} it returns ms = extractDH (wrap m) g^z for a randomly sampled z.
- Game 3. The same as Game 2 except that instead of returning $ms = extractDH(wrap m)g^z$ for a randomly sampled z, it returns ms = sampleMS si.

Lemma 4 (Game 1-2) The distinguishing probability of A in Game 2 is is bounded by the success probability of adversary B_1 against DHGame'.

If we have a successful attacker A distinguishing Game 1 and Game 2 we build a successful attacker B_1 against DHGame'.

 B_1 receives p and simulates the environment of A which outputs m. B_1 uses wrap to build some si. It then queries $genKey_si$ to learn gy and $exp_extract si$ gy to complete it's challenge gx,gy,ms for A. If b=0, these values are distributed like extractDH si g^{xy} , otherwise like extractDH si g^z . B_1 forwards the guess of A to break PRF-ODH.

Lemma 5 (Game 2-3) Any algorithm that distinguishes between Game 2 and Game 3 can be used to build adversary B_2 that wins the CRE game.

This follows from the definition of computational randomness extraction.

PROOF OUTLINE OF $(DHGame'_0, DHGame'_1)$ -SECURITY ASSUMING PRF-ODH AND CRE. A successful adversary A against DHGame' can be used to build an algorithm B_1 that breaks the PRF-ODH game or an algorithm B_2 that wins the CRE game.

- Game 1. The same as the DHGame' game.
- Game 2. The same as Game 1, except that instead of returning ms = extractDH si g^{xy} it returns ms = sampleMS si.
- Game 3. The same as Game 2, except that instead of returning $ms = sampleMS \ si$ it returns $ms = extractDH \ si \ g^z$ for a randomly sampled z.

This game is the same as $DHGame'_1$.

Lemma 6 (Game 1-2) The distinguishing probability between Game 1 and Game 2 is is bounded by the success probability of B_1 against PRF-ODH.

If we have a successful attacker A distinguishing Game 1 and Game 2 we build a successful adversary B_1 against PRF-ODH. B_1 receives p and simulates the environment of A which first calls $genKey_si$. B_1 provides $si.init_crand@si.init_srand$ as m to it's challenger to learn g^x , x^y , and ms. It returns the first two values as gx and gy to A. When A queries for $exp_extract$, B_1 uses ms when queries on gx and a call to the ODH oracle for all other values. B_1 forwards the guess of A to break PRF-ODH.

Lemma 7 (Game 2-3) The distinguishing probability between Game 2 and Game 3 is is bounded by the success probability of B_2 against a CRE game.

This follows from the definition of computational randomness extraction.

```
type (;id:epoch) stream

type (;id:epoch, h:(;id)stream, r:range) data

val data:

id:epoch{not(Auth(id))} \rightarrow s:(;id) stream \rightarrow r:range \rightarrow

b:(;r) rbytes \rightarrow c: (;id,s,r) data

val repr:

id:epoch{not(Safe(id))} \rightarrow s:(;id) stream \rightarrow r:range \rightarrow

c: (;id,s,r) data \rightarrow (;r) rbytes

val split: id:epoch \rightarrow s:(;id) stream \rightarrow

r0:range \rightarrow r1:range \rightarrow d:(;id,s,Sum(r0,r1)) data \rightarrow

d0:(;id,s,r0) data \ast d1:(;id,ExtendStream(id,s,r0,d0),r1) data
```

Figure 12: DataStream interface towards TLS (excerpt).

5.4 Related Work on Key Exchange

Cryptographic research on secure key exchange usually follows either a game-cased approach or a simulation-based approach, as pioneered by Bellare and Rogaway [1993] and Canetti and Krawczyk [2002]. Indeed, Gajek et al. [2008] outline an ambitious proof of TLS in the simulation-based model of Canetti [2001]. However, Küsters and Tuengerthal [2011a] point out that their use of the UC joint state theorem to obtain multi-session security relies on pre-established identifiers not available in TLS, and suggest how to overcome this limitation. We share with simulation-based definitions that we rely on indistinguishability to model both authenticity and secrecy.

Morrissey et al. [2008] analyze a variant of the TLS handshake protocol. Fouque et al. [2008] study the key extraction function of TLS. Jager et al. [2012] perform a game-based security analysis of TLS relying on Paterson et al. [2011].

6 Main API & Theorems for TLS

We are now ready to explain our ideal interface for TLS and give our main theorems.

6.1 TLS API

The main API depends on two predicates on epochs, logically derived from those defined in §4 and §5:

- Auth(id), defined as SafeHS(SI(id)) \(StrongAuth(id) \), indicates that data exchanged over a connection with epoch id is expected to be authentic in an ideal TLS implementation. Our types prevent the forgery of such data.
- Safe(id), defined as SafeHS(SI(id)) ∧ Strong(id), indicates that data exchanged over id is
 expected to be both authentic and secret in an ideal implementation. Our types prevent all
 access to such data outside the application.

Both these predicates rely on the honesty of the pre master secret, and hence of the long-term keys used in id. For simplicity, our API does not enable the compromise of StAE keys once they have been safely generated by the handshake. However, since these keys are also typed using interfaces with LEAK functions (see $\S4$), it would be straightforward to formally supplement our APIs with explicit functions that let the adversary generate corrupt keys. Similarly, we do not currently model forward secrecy, which can in any case only be achieved for ephemeral Diffie-Hellman ciphersuites.

DataStream The API is parameterized by an application-level plaintext module *DataStream*. Fig. 12 provides its main interface towards TLS. (It may export a richer interface to other application-level modules.) The indexed abstract type *data* represents messages exchanged over

TLS connections; *stream* is the type of specification-level sequences of data fragments, used to index the messages sent (or received) at a particular position in the data stream. *DataStream* may define *data* concretely e.g. as bytes, and *stream* as a list of bytes.

To send the next message over an established connection indexed by id, after sending the stream s, the application may provide any value of type (;id,s,rg)data. As explained in §4, data is also indexed by a range rg, so that the application may shape the traffic by hiding secret data lengths within a given public range. Both data and stream are abstract types indexed precisely by positions and epochs, thus only the application may access raw data or move data between positions and epochs. The DataStream interface exports three functions to TLS. The functions data and repr let TLS read the concrete binary representation of application data at un-Safe indexes, and forge application data at un-Auth indexes. In addition, the split function enables TLS to fragment data without looking at its contents, by providing two sub-ranges r0 and r1 that add up to the index range r; the function returns two data values that logically come one after the other in their data stream. The application may disallow data from being split at certain ranges, to prevent small fragments, for example.

Main TLS Interface Fig. 13 outlines our main F7 interface, omitting most refinements for simplicity. The API provides abstract TLS connections using two main types: indexes (ConnectionInfo), written CI for brevity) and states (Cn). An index is an immutable data structure detailing connection parameters (see §5). A state is an abstract type, representing a handle c to a running client or server TLS connection; its index is written CI(c). Initial states (Cn0) are returned by connect or accept; they must then be used linearly; next states that leave the index unchanged are written nextCn. The interface provides two main functions to operate on TLS connections, read and write, plus a series of functions to initiate them and control their successive handshakes (explained in §5).

- read takes the current state and returns an ioresult_i, with different cases: Read(c,d) returns an updated connection state c and some received data d; the index of d states that it extends the input stream of the current epoch, and a postcondition states that if Auth holds for this epoch, then the peer has sent that data; similarly Fatal and Close, report genuine alerts from the peer if Auth holds; CertQuery notifies the application that the current handshake requests some certificate authorization (either by resuming the handshake with authorize or aborting it with refuse); Handshaken signals the completion of the current handshake; the application can then inspect the new epoch before proceeding.
- write takes the current state and some data, and similarly returns an ioresult_o with different cases, e.g., WritePartial returns an updated state and the rest of the message, after sending its first fragment; and MustRead notifies the application that it should read until the ongoing handshake completes before writing again.

For instance, a client application that implements data as strings may interact with TLS with a (call \longrightarrow result) sequence as follows (with an implicit state threaded through the calls):

```
connect t g; read \longrightarrow CertQuery(q); authorize q \longrightarrow Handshaken; write 6..30 "Hello world\n" \longrightarrow WriteComplete; read \longrightarrow Read(0..24,"404\n"); read \longrightarrow Close(t).

A sample matching server trace may be accept t' g'; read \longrightarrow Handshaken; read \longrightarrow Read(0..128,"Hello World\n"); write 4..4 "404\n" \longrightarrow WriteComplete; shutdown; read \longrightarrow Close(t').
```

TLS does not guarantee synchronization between input and output streams; for instance, the client may write three messages d_0 , d_1 , d_2 then read d'_0 , then initiate rekeying, while the server reads d_0 , write d'_0 and d'_1 , then reads d_1 . On the other hand, when notified of a Close or that

```
type (;c:CI) query
type Cn
type (:g:config) Cn\theta = c\theta:Cn\{InitCn(g,c\theta)\}
type (;c:Cn) nextCn = c':Cn\{NextCn(c,c')\}
type (;c:Cn) msg_i = r:range * (;<math>CI(c).id_in, Stream_i(c), r) data
type (;c:Cn) msg\_o = r:range * (;<math>CI(c).id\_out, Stream\_o(c), r) data
type (;c:Cn) ioresult_i =
| Read of c':(c) nextCn * d:(c) msg_i
   \{Extend\_i(c,c',d) \land (Auth(CI(c).id\_in) \Rightarrow Write(CI(c).id\_in, Bytes\_i(c')))\}
 Close of TCP.Stream{Auth(CI(c).id\_in) \Rightarrow Close(CI(c).id\_in, Bytes\_i(c))}
| Fatal of a:alertDescription
   {Auth(CI(c).id\_in) \Rightarrow Fatal(CI(c).id\_in,a,Bytes\_i(c))}
 CertQuery of c':(;c) nextCn *(;c') query {Extend(c, c')}
 Handshaken of c':Cn {Complete(CI(c'),Cfg(c')) \land ...}
val read : c:Cn \rightarrow (;c) ioresult_i
type (;c:Cn,d:(;c) msg\_o) ioresult\_o =
| WriteComplete of c':(;c) nextCn {Extend_o(c,c',d)}
| WritePartial of c':(;c) nextCn * d':(;c') msg_o
   \{ \exists d0. \, Extend\_o(c,c',d0) \land Split\_o(c,d,d0,c',d') \}
| WriteError of alertDescription option
| MustRead of c':Cn \{...\}
val write: c:Cn \rightarrow d:(;c) msg\_o \rightarrow (;c,d) ioresult\_o
val connect: TCP.Stream \rightarrow g:config \rightarrow c0:(;g)Cn0\{CI(c0).role = Client\}
\textbf{val} \ \textit{accept:} \ \textit{TCP.Stream} \rightarrow \textit{g:config} \rightarrow \textit{c0:}(;\textit{g})\textit{Cn0}\{\textit{CI(c0).role} = \textit{Server}\}
val shutdown: c:Cn \rightarrow c':Cn\{...\}
val rekey: c:Cn \{CI(c).role=Client\} \rightarrow c':(;c)nextCn\{Extend(c,c')\}
val resume: TCP.Stream \rightarrow g:config \rightarrow sessionID \rightarrow c0:(;g)Cn0\{...\}
val rehandshake: c:Cn \{CI(c).role=Client\} \rightarrow c':(;c)nextCn\{...\}
val request: c:Cn \{CI(c).role=Server\} \rightarrow c':(;c)nextCn\{...\}
val authorize: c:Cn \rightarrow (;c) query \rightarrow (;c) ioresult_i
val refuse: c:Cn \rightarrow (;c) query \rightarrow unit
```

Figure 13: Main TLS interface (excerpt).

a new handshake is complete, our interface guarantees that all previous fragments have been received; so, the client knows that d_2 was received, and the server knows that d_1' was received.

6.2 TLS Security

Adversarial Network As usual with communications protocols, the adversary is in full control of the network. This is modelled by a trivial TCP implementation, written *TCP* below, that reads and writes into buffers shared with the adversary. For instance, we define *TCP.write* as

```
let write ns(b:bytes) = buffer_o := (ns,b)::!buffer_o
```

The application and its adversary may repeatedly set the input buffer, call the TLS interface, and read the output buffer, thereby scheduling any number of parallel connections.

TLS Security, using the Typed API Our main theorem is stated for a class of adversaries that range over restricted programs well-typed against the TLS API. As illustrated below, such programs include TLS applications composed with their own adversaries, and our theorem enables the automated security verification of these applications by typechecking. In addition, §6.3 gives a corollary, stated more cryptographically as security for a class of adversaries with oracle access to functions over plain datatypes (bytes, pairs, and integers) rather than those of our API.

Let I_{DS}^i be the dataStream interface (Fig. 12) and I_{TLS}^i be our main TLS interface (Fig. 13), including auxiliary interfaces such as I_{Cert} to give the adversary control over long-term key management.

Definition 11 A module C is TLS-secure when it is $(I_{DS}^i, I_{TCP}) \sim I_{TLS}^i$ -secure for restricted users.

Intuitively, the definition means that TLS, used to communicate application data streams provided by (DS, A), treats data sent over connections with Safe indexes as if it were abstract—only the application is able to create and read them. Moreover, the whole streams are authenticated, interleaved with occurrences of TLS events about the handshake and alerts.

Theorem 6 (TLS Security) For any StAE and HS that are $I^i_{StPlain} \sim I^i_{StAE}$ -secure and $I^i_{StAE} \sim I^i_{HS}$ -secure for restricted users, the module $StAEPlain \cdot StAE \cdot HS \cdot TLS$ is TLS-secure.

Proof outline Recall the definition of Safe(id) as $SafeHS(SI(id)) \land Strong(id)$; thus indexes safe for HS and StAE are also safe with regards to our TLS implementation. The main step of the proof is by typechecking our implementation code, that is, $I_{DS}^i \vdash StPlain \leadsto I_{StPlain}^i$ (Lemma StPlain.tc7) and I_{TCP} , I_{DS}^i , I_{StAE}^i , $I_{HS}^i \vdash TLS \leadsto I_{TLS}^i$ (Lemmas Dispatch.tc7 and TLS.tc7, where Dispatch.fs is an auxiliary module of TLS that multiplexes between content types.).

We combine Theorems 4, 5, and 6 and summarize them in cryptographic terms as follows: If the cryptographic building blocks of TLS are IND-CPA, INT-CMA, SPRP, and PRF secure for strong record cipher-suites and INT-CMA, CRE, PRF, RSA-PMS, and DH-PMS secure for strong handshake cipher-suites, then TLS is secure when used safely through our API. As illustrated by our sample applications, the safe use of our API can easily be controlled by typing.

6.3 Security for 'untyped' adversaries

Theorem 6 holds for any composition of applications and their adversaries well-typed against our TLS API. To show that the adversary power is not unduly constrained by typing, we give another, simply-typed API that exports only functions on basic types such as int and bytes and we typecheck its implementation against the main typed API. Cryptographically, this amounts to proving game-based security for adversaries A with oracle access to the TLS API. We apply Theorem 6 to restricted TLS users $(DS_b, UTLS \cdot A)$ defined as follows:

- DS_b is a fixed, typed implementation of DataStream that defines data as an abstract type with oracle functions for creating data from ranges rg and bytes v within that range, and extracting bytes from data, and that, for Safe indexes, passes to TLS either v (when b=0) or a max-sized array of zero bytes (when b=1).
- UTLS is a fixed, typed implementation of our basic TLS API I_{UTLS} that maintains a
 private table from integers to current states of TLS connections and that exports the same
 functionalities as the TLS API with base types (see files UTLS.fs, UTLS.fs7 and lemma
 UTLS.tc7).

For instance, UTLS defines a TLS write oracle of the form

```
let write (i:int) rg (v:bytes): int =

match findCn i with

| Some(cn) \rightarrow let b = truncate \ rg \ v in

match (TLS.write \ cn \ (rg, \ data \ rg \ b)) with

| WriteComplete(cn') \rightarrow updateCn \ i \ (Some(cn')); [|0|]

| \dots

| None \rightarrow [|1|]
```

• A ranges over all p.p.t. programs such that we have I_{TCP} , $I_{UTLS} \vdash A$; although we still formally require that A be typed, this does not restrict its power, inasmuch as I_{UTLS} only exports functions on plain data types.

We arrive at a usual cryptographic game (on a large amount of code) in which (1) A needs to distinguish between real encryptions and encryptions of zero; and (2) A attempts to break application integrity.

Theorem 7 (Game-Based Security) Let T be TLS-secure.

- (1) For all p.p.t. adversaries A with access to the oracles defined by the challenger UTLS and $TCP: DS_0 \cdot TCP \cdot T \cdot UTLS \cdot A \approx_{\epsilon} DS_1 \cdot TCP \cdot T \cdot UTLS \cdot A$.
- (2) For all p.p.t. adversaries A with access to the oracles defined by the challenger UTLS and TCP: $DS_0 \cdot TCP \cdot T \cdot UTLS \cdot A$ is asymptotically safe.

Informally, this means that A cannot win a game defined in terms of matching conversations, for instance by making an honest client apparently open a connection with an honest server and a strong ciphersuites without that server having a matching conversation. ³

6.4 Verified TLS Applications

Ad hoc client authentication Our first sample application illustrates a typical pattern: an anonymous client and a server establish a TLS connection, then proceed with client-authentication at the application level, relying on shared secret bytes, which may represent a username–password pair, a token, or a secure cookie.

Our sample application security is that, whenever the client sends the authenticator and whenever the server accepts an authenticator as valid, (1) the client and server share a secure session; and (2) the adversary gains no information about the authenticator (hence the client identity). For simplicity, in contrast with our general theorem, we use a strong ciphersuite, a single honest server certificate, and a secure token repository with tokens that fit in a single fragment, so we can specify our application code as:

```
val client: url \rightarrow username \rightarrow token \rightarrow c:Connection option val server: unit \rightarrow u:username * c:Connection \{ \exists token. \ Valid(u,token) \land Login(CI(c).id\_in,u,token) \} option
```

To model (1), the client assumes the event $Login(CI(c).id_out,username, token)$ before sending out his token, and the post-condition of server guarantees that the user is registered and authenticated. Application-level authentication holds only inasmuch as the adversary does not guess the authenticator, with a probability that depends on its min-entropy. We capture this assumption by coding an $ideal\ token\ functionality$ that guarantees that honestly generated and coerced (guessed) authenticators never collide.

```
type token

val create : unit \rightarrow tk:token\{Honest(tk)\}

val register : u:string \rightarrow tk:token\{Honest(tk)\} \rightarrow \text{unit}\{Valid(u,tk)\}

val verify : u:string \rightarrow tk:token \rightarrow b:bool\{b \Rightarrow Valid(u,tk)\}

val coerce : bytes \rightarrow tk:token\{not(Honest(tk))\}
```

We define a *DataStream* module that sends tokens (within a given length range) as *data* at the beginning of the stream:

```
(;id,emptyStream,(minTkLen,maxTkLen)) data = tk:token\{\exists u.\ Valid(u,tk) \Rightarrow Login(id,u,tk)\}
```

³The apparent lack of a premise in the corollary is because our implementation only provides security for *Strong* and *StrongHS* indexes. Only when these predicates are true does it rely on cryptographic hardness assumptions.

Figure 14: RPCDataStream interface (excerpt).

so that type abstraction ensures both (1) and (2). F7 shows that our *DataStream* and application code modules are well typed, using the TLS API and the ideal token interface. This suffices to show that our application is secure, except for the (small) probability that an adversary guesses the authenticator, and the negligible probability that an adversary can break our TLS idealization. Using our length hiding TLS API for authenticators enables us to get this simple guarantee; without it traffic analysis might help guessing attacks, for example, if the token were a compressed HTTP session cookie Duong and Rizzo [2012].

Secure RPC Our second application is an RPC library that relies on TLS to exchange multiple requests and responses after mutual authentication. By typechecking our code and applying Theorem 6, we easily obtain secrecy, authenticity, and correlation between requests and responses. The full paper presents an RPC *DataStream* module that defines *data* concretely as bytes, with a refinement that says that it must be a fragment of either a serialized request or a serialized response (to handle fragmentation if their size exceeds 16K). By type abstraction, TLS guarantees that RPC will handle and deliver message fragments in accordance with the *DataStream* interface: messages will be kept secret and will arrive in the right order with strong authentication.

Fig. 14 gives an excerpt of *RPCDataStream*, and shows how to define the type *data* to protect the two message exchange. The predicate *Request(id,rq)* represents a valid request *rq* in the session *id*, while *Response(id, rq, rp)* represents a valid response *rp*, for the session *id* and the request *rq*. The abstract type *data* is concretely implemented as a byte array with a refinement that says it must be a prefix of either a request or a response. TLS guarantees that it will handle and deliver message fragments in accordance with the *DataStream* interface: fragments will arrive in order with strong authentication and secrecy guarantees. By typechecking our sample application and applying Theorem 6, we show that RPC over TLS provides integrity and confidentiality against p.p.t. adversaries with access to TCP traffic and oracle access to the RPC interface.

7 Limitations and Future Work

We implemented, tested, and cryptographically verified a reference implementation of TLS. By writing a few hundred lines of F# and F7 code on top of our API, we also confirmed that applications can rely on our theorems to prove end-to-end security while ignoring the low-level details of the RFCs.

Still, our implementation and security theorems come with caveats. We do not yet support some algorithms and ciphersuites (e.g. ECDH, AES-GCM) and we still have to optimize our code for performance (see §2.4). Its security also relies on a large, unverified TCB: the F7 type-

checker, the F# compiler, the .NET runtime, and the core cryptographic libraries. Besides, we do not formally account for side channels attacks based e.g. on timing, even though our implementation tries to mitigate them; proving the absence of such attacks would require specific tools (see e.g. Askarov et al. [2010]).

Our verification method enabled us to develop modular security proofs for a 5KLOC program, based on precise cryptographic assumptions on core primitives. Most proofs are by automatic typechecking, but writing type annotations requires attention and care, and the resulting interfaces amount to 2.5KLOC. Some proofs also rely on usage restrictions (e.g. Definition 7) that are not established by typing, but could be verified using more advanced affine type systems Swamy et al. [2011]. We focus on the standard model of cryptography, resulting in rather strong assumptions for the Handshake, similar to those of Jager et al. [2012] for the DHE key exchange. Relaxing these assumptions and developing concrete security bounds [Bellare et al., 1997] for our implementation is left as important future work.

References

- T. Acar, M. Belenkiy, M. Bellare, and D. Cash. Cryptographic agility and its relation to circular encryption. In *EUROCRYPT*, pages 403–422, 2010.
- J. H. An and M. Bellare. Does encryption with redundancy provide authenticity? In B. Pfitzmann, editor, EUROCRYPT, volume 2045 of LNCS, pages 512–528. Springer, 2001.
- A. Askarov, D. Zhang, and A. C. Myers. Predictive black-box mitigation of timing channels. In CCS, pages 297–307, 2010.
- M. Avalle, A. Pironti, D. Pozza, and R. Sisto. JavaSPI: A framework for security protocol implementation. *International J. of Secure Software Engineering*, 2:34–48, 2011.
- M. Backes and B. Pfitzmann. Symmetric Encryption in a Simulatable Dolev-Yao Style Cryptographic Library. In *CSFW*, pages 204–218, 2004.
- M. Backes, M. Dürmuth, D. Hofheinz, and R. Küsters. Conditional reactive simulatability. *Int. J. Inf. Sec.*, 7(2), 2008.
- M. Backes, C. Hritcu, M. Maffei, and T. Tarrach. Type-checking implementations of protocols based on zero-knowledge proofs. In FCS, 2009.
- M. Backes, M. Maffei, and D. Unruh. Computational sound verification of source code. In CCS, 2010.
- M. Backes, C. Hriţcu, and M. Maffei. Union and intersection types for secure protocol implementations. In *TOSCA'11*, pages 1–28, 2012.
- M. Bellare and C. Namprempre. Authenticated encryption: Relations among notions and analysis of the generic composition paradigm. *J. Crypt.*, 21:469–491, 2008.
- M. Bellare and P. Rogaway. Entity authentication and key distribution. In CRYPTO, pages 232–249, 1993.
- M. Bellare, A. Desai, E. Jokipii, and P. Rogaway. A concrete security treatment of symmetric encryption. In FOCS, pages 394–403, 1997.
- M. Bellare, T. Kohno, and C. Namprempre. Authenticated encryption in SSH: provably fixing the SSH binary packet protocol. In V. Atluri, editor, *CCS*, pages 1–11. ACM, 2002.
- M. Bellare, T. Kohno, and C. Namprempre. Breaking and provably repairing the SSH authenticated encryption scheme: A case study of the encode-then-encrypt-and-mac paradigm. *ACM Trans. Inf. Syst. Secur.*, 7(2):206–241, 2004a.
- M. Bellare, P. Rogaway, and D. Wagner. The EAX mode of operation. In FSE 2004, pages 389–407, 2004b.
- J. Bengtson, K. Bhargavan, C. Fournet, A. D. Gordon, and S. Maffeis. Refinement types for secure implementations. ACM TOPLAS, 33(2):8, 2011.
- K. Bhargavan, C. Fournet, and A. D. Gordon. Modular verification of security protocol code by typing. In *POPL*, pages 445–456, 2010.
- K. Bhargavan, C. Fournet, R. Corin, and E. Zălinescu. Verified Cryptographic Implementations for TLS. *ACM TISSEC*, 15(1):1–32, 2012.
- B. Blanchet. An efficient cryptographic protocol verifier based on Prolog rules. In CSFW, pages 82–96, 2001.

- B. Blanchet. A computationally sound mechanized prover for security protocols. In *IEEE S&P*, pages 140–154, 2006.
- D. Bleichenbacher. Chosen ciphertext attacks against protocols based on RSA encryption standard PKCS #1. In *CRYPTO'98*, pages 1–12, 1998.
- B. Brumley, M. Barbosa, D. Page, and F. Vercauteren. Practical realisation and elimination of an ECC-related software bug attack. In *CT-RSA*, 2011.
- D. Brumley and D. Boneh. Remote timing attacks are practical. In USENIX Security, pages 1–14, 2003.
- R. Canetti. Universally composable security: A new paradigm for cryptographic protocols. In FOCS, pages 136–145, 2001.
- R. Canetti and H. Krawczyk. Universally composable notions of key exchange and secure channels. In *EUROCRYPT*, pages 337–351, 2002.
- B. Canvel, A. P. Hiltgen, S. Vaudenay, and M. Vuagnoux. Password interception in a ssl/tls channel. In *CRYPTO*, pages 583–599, 2003.
- S. Chaki and A. Datta. ASPIER: An automated framework for verifying security protocol implementations. In *CSF 2009*, pages 172–185, 2009.
- A. Datta, A. Derek, J. C. Mitchell, and B. Warinschi. Computationally sound compositional logic for key exchange protocols. In CSFW, pages 321–334, 2006.
- L. de Moura and N. Bjørner. Z3: An efficient SMT solver. In TACAS, volume 4963, 2008.
- J. P. Degabriele and K. G. Paterson. On the (in)security of IPsec in mac-then-encrypt configurations. In *CCS*, pages 493–504, 2010.
- G. Díaz, F. Curtero, V. Valero, and F. Pelayo. Automatic verification of the TLS handshake protocol. In SAC, pages 789–794, 2004.
- T. Dierks and C. Allen. The TLS Protocol Version 1.0. RFC 2246, 1999.
- T. Dierks and E. Rescorla. The Transport Layer Security (TLS) Protocol Version 1.1. RFC 4346, 2006.
- T. Dierks and E. Rescorla. The Transport Layer Security (TLS) Protocol Version 1.2. RFC 5246, 2008.
- T. Duong and J. Rizzo. The CRIME attack. 2012. Ekoparty.
- K. P. Dyer, S. E. Coull, T. Ristenpart, and T. Shrimpton. Peek-a-boo, I still see you: Why efficient traffic analysis countermeasures fail. In *IEEE S&P*, pages 332–346, 2012.
- P.-A. Fouque, D. Pointcheval, and S. Zimmer. Hmac is a randomness extractor and applications to tls. In ASIACCS, pages 21–32, 2008.
- C. Fournet, M. Kohlweiss, and P.-Y. Strub. Modular code-based cryptographic verification. In ACM CCS, pages 341–350, 2011.
- A. Freier, P. Karlton, and P. Kocher. The secure sockets layer (SSL) protocol version 3.0 1996. RFC 6101, 2011.
- S. Gajek, M. Manulis, O. Pereira, A.-R. Sadeghi, and J. Schwenk. Universally composable security analysis of TLS. In *ProvSec*, pages 313–327, 2008.
- M. Georgiev, S. Iyengar, S. Jana, R. Anubhai, D. Boneh, and V. Shmatikov. The most dangerous code in the world: validating SSL certificates in non-browser software. In *CCS*, pages 38–49, 2012.
- S. Goldwasser, S. Micali, and R. L. Rivest. A digital signature scheme secure against adaptive chosen-message attacks. *SIAM J. Comput.*, 17(2):281–308, 1988.
- C. He, M. Sundararajan, A. Datta, A. Derek, and J. C. Mitchell. A modular correctness proof of IEEE 802.11i and TLS. In *CCS'05*, pages 2–15, 2005.
- T. Jager, F. Kohlar, S. Schäge, and J. Schwenk. On the security of TLS-DHE in the standard model. In *CRYPTO*, pages 273–293, 2012.
- J. Jonsson and J. B. S. Kaliski. On the security of RSA encryption in TLS. In CRYPTO, pages 127–142, 2002.
- J. Jürjens. Security analysis of crypto-based java programs using automated theorem provers. In ASE'06, pages 167–176, 2006.
- A. Kamil and G. Lowe. Analysing TLS in the strand spaces model. Technical report, Oxford University Computing Laboratory, 2008.
- J. Kelsey. Compression and information leakage of plaintext. In Fast Software Encryption, pages 95–102. IACR, 2002.
- V. Klima, O. Pokorny, and T. Rosa. Attacking RSA-based sessions in SSL/TLS. In CHES, pages 426–440, 2003.

- T. Kohno, J. Viega, and D. Whiting. Cwc: A high-performance conventional authenticated encryption mode. In FSE, pages 408–426, 2004.
- H. Krawczyk. The order of encryption and authentication for protecting communications (or: How secure is SSL?). In *CRYPTO'01*, 2001.
- R. Küsters and M. Tuengerthal. Universally composable symmetric encryption. In CSF, 2009.
- R. Küsters and M. Tuengerthal. Composition theorems without pre-established session identifiers. In CCS, pages 41–50, 2011a.
- R. Küsters and M. Tuengerthal. Ideal key derivation and encryption in simulation-based security. In CT-RSA 2011, pages 161–179, 2011b.
- R. Küsters, T. Truderung, and J. Graf. A framework for the cryptographic verification of java-like programs. In *CSF*, pages 198–212, 2012.
- A. Langley. Unfortunate current practices for HTTP over TLS, 2011. http://www.ietf.org/mail-archive/web/tls/current/msq07281.html.
- N. M. Langley, A. and B. Moeller. Transport Layer Security (TLS) False Start. Internet Draft, 2010.
- J. Lawall, B. Laurie, R. R. Hansen, N. Palix, and G. Muller. Finding error handling bugs in OpenSSL using coccinelle. In EDCC'10, 2010.
- U. Maurer and B. Tackmann. On the soundness of authenticate-then-encrypt: formalizing the malleability of symmetric encryption. In *CCS*, pages 505–515, 2010.
- N. Mavrogiannopoulos and S. Josefsson. GnuTLS documentation on record padding, 2011. http://www.gnutls.org/manual.
- N. Mavrogiannopoulos, F. Vercauteren, V. Velichkov, and B. Preneel. A cross-protocol attack on the tls protocol. In *CCS*, pages 62–72, 2012.
- D. A. McGrew and J. Viega. The security and performance of the galois/counter mode (gcm) of operation. In *INDOCRYPT 2004*, pages 343–355, 2004.
- B. Moeller. Security of CBC ciphersuites in SSL/TLS: Problems and countermeasures. http://www.openssl.org/~bodo/tls-cbc.txt, 2004.
- P. Morrissey, N. Smart, and B. Warinschi. A modular security analysis of the TLS handshake protocol. In ASIACRYPT'08, pages 55–73, 2008.
- J. B. Nielsen. Separating random oracle proofs from complexity theoretic proofs: The non-committing encryption case. In CRYPTO 2002, pages 111–126, 2002.
- K. Ogata and K. Futatsugi. Equational approach to formal analysis of TLS. In ICSCS, pages 795–804, 2005
- T. Okamoto and D. Pointcheval. React: Rapid enhanced-security asymmetric cryptosystem transform. In D. Naccache, editor, CT-RSA, volume 2020 of Lecture Notes in Computer Science, pages 159–175. Springer, 2001. ISBN 3-540-41898-9.
- K. G. Paterson, T. Ristenpart, and T. Shrimpton. Tag size does matter: Attacks and proofs for the TLS record protocol. In ASIACRYPT 2011, pages 372–389, 2011.
- L. C. Paulson. Inductive analysis of the Internet protocol TLS. ACM TISSEC, 2(3):332-351, 1999.
- M. Ray. Authentication gap in TLS renegotiation. http://extendedsubset.com/Renegotiating_TLS.pdf, 2009.
- E. Rescorla, M. Ray, S. Dispensa, and N. Oskov. TLS renegotiation indication extension. RFC 5746, 2010.
- P. Rogaway and T. Shrimpton. A provable-security treatment of the key-wrap problem. In *EUROCRYPT*, volume 4004 of *Lecture Notes in Computer Science*, pages 373–390. Springer, 2006.
- P. Rogaway, M. Bellare, and J. Black. Ocb: A block-cipher mode of operation for efficient authenticated encryption. *ACM Trans. Inf. Syst. Secur.*, 6(3):365–403, 2003.
- N. Swamy, J. Chen, C. Fournet, P.-Y. Strub, K. Bhargavan, and J. Yang. Secure distributed programming with value-dependent types. In *ICFP*, pages 266–278, 2011.
- S. Turner and T. Polk. Prohibiting secure sockets layer (SSL) version 2.0. RFC 6176, 2011.
- S. Vaudenay. Security flaws induced by CBC padding applications to SSL, IPSEC, WTLS ... In L. R. Knudsen, editor, *EUROCRYPT*, pages 534–546, 2002.
- A. K. L. Yau, K. G. Paterson, and C. J. Mitchell. Padding oracle attacks on CBC-mode encryption with secret and random IVs. In *FSE*, pages 299–319, 2005.